Bayesian Network Analysis and its Sensitivity Analysis for the Questionnaire Investigation on SNS

Tsuyoshi Aburai¹ and Kazuhiro Takeyasu²

Abstract

Social Networking Service (SNS) is prevailing rapidly in Japan in recent years. The most popular ones are Facebook, mixi, and Twitter, which are utilized in various fields of life together with the convenient tool such as smart-phone. In this work, a questionnaire investigation is carried out in order to clarify the current usage condition, issues and desired functions. More than 1,000 samples are gathered. Bayesian network is utilized for this analysis. Sensitivity analysis is carried out by setting evidence to all items. After conducting the sensitivity analysis, useful results are obtained. Differences in usage objectives and SNS sites are made clear by the attributes and preference of SNS users. They can be utilized effectively for marketing by clarifying the target customer through the sensitivity analysis.

¹ Doshisha University in Japan. E-mail: aburai79@gmail.com

² Tokoha University in Japan. E-mail: takeyasu@fj.tokoha-u.ac.jp

Article Info: *Received* : September 6, 2013. *Revised* : October 14, 2013. *Published online* : December 1, 2013.

Mathematics Subject Classification : 00A72,01-08,46N30,46N40,62C10,62C12 Keywords: SNS, Questionnaire Investigation, Bayesian Network, Sensitivity Analysis

1 Introduction

Social Networking Service (SNS) is prevailing rapidly in recent years. Facebook, mixi, and Twitter are the most popular ones. It is well known that Facebook played an important role in communication under the condition that the telephones and/or cellular phones connected with Internet could not make links when the big disaster hit the eastern part of Japan. Google launched forth into SNS by the name Google+ in June 2011. Thus, it has become a hot business spot and it is exerting great influence upon society and economy. In this paper, a questionnaire investigation is conducted in order to clarify the current usage condition, issues and desired functions.

Differences in usage objectives and SNS sites would be made clear by the attributes and preference of SNS users.

For these purposes, we created a questionnaire investigation of jewelry/accessory purchasing (SNS). In recent years, the Bayesian network is highlighted because it has the following good characteristics (Neapolitan, 2004).

•Structural Equation Modeling requires normal distribution to the data in the analysis. Therefore, it has a limitation in making analysis, but the Bayesian network does not require a specific distribution type to the data. It can handle any distribution type.

- It can handle the data which include partial data.
- •Expert's know-how can be reflected in building a Bayesian Network model.

•Sensitivity analysis can be easily performed by settling evidence. We can estimate and predict the prospective purchaser by that analysis.

•It is a probability model having a network structure. Related items are connected with directional link. Therefore, understanding becomes easy by its visual chart. This research utilizes the Bayesian network to analyze SNS users' current usage conditions, issues and desired functions because no variable is required to have normal distribution. Reviewing past researches, there are some related researches as follows. Tsuji et al. (2008) have analyzed preference mining on future home energy consumption. There are some papers concerning purchase behavior in the shop (Tatsuoka et al., 2008a, 2008b), but no research has been reported on the SNS users utilizing Bayesian network.

Bayesian network is utilized for this analysis. Sensitivity analysis is carried out by setting evidence to all items. After conducting the sensitivity analysis, useful results are obtained. Differences in usage objectives and SNS sites are made clear by the attributes and preference of SNS users. It can be utilized effectively for marketing by clarifying the target customer through the sensitivity analysis.

The rest of the paper is organized as follows. The outline of questionnaire research is stated in Section 2. In section 3, Bayesian network analysis is carried out which is followed by the sensitivity analysis in Section 4. Section 5 is a summary.

2 Outline of Questionnaire Research and Examinees

2.1 Outline of Questionnaire Research

We make a questionnaire investigation concerning the SNS. Outline of questionnaire research is as follows.

(1) Scope of investigation: student, government employee, and company employee, etc., Japan

(2) Period : April/26/2012- June/6/2012

(3) Method : mail, online and self-writing

(4) Collectio : number of distribution 1,500; number of collection 1,197 (collection rate 79.8%); Valid answer 1,098

Analysis methods are as follows.

Questionnaire results are analyzed in two ways. First, analysis by Bayesian Network is executed in Section 3 in order to clarify and visualize the causal relationship among the items. Second, analysis by sensitivity analysis is executed in Section 4 in order to predict the prospective purchaser as is shown in Table 1.

Table 1: Analysis procedure

Step	Aim of analysis	Used method	
1	Build Bayesian network in order to clarify and visualize	Bayesian	network
(<u>I</u>)	the causal relationship among items	analysis	
2	Predict the prospective purchaser	Sensitivity	analysis

2.2 Outline of Examinees

We show major single variable summary results in Table 2.

Questionnaire	No. of answer (%)
Q1. Use the SNS	
Use	792 (72.1)
Do not use	306 (27.9)
Q13. Gender	
Male	650 (59.2)
Female	448 (40.8)
Q14. Age	

Table 2: Major single variable summary results

<20	196 (17.9)
21–30	328 (29.9)
31–40	299 (27.2)
41–50	194 (17.7)
51–60	73 (6.6)
>60	8 (0.7)
Q15. Occupation	
Student	295 (26.9)
Government employee	15 (1.4)
Company employee	595 (54.2)
School teacher/staff	43 (3.9)
Clerk of organization	19 (1.7)
Independents	45 (4.1)
Temporary employee	15 (1.4)
Part-timers	53 (4.8)
Miscellaneous	18 (1.6)
Q16. Residence	
Hokkaido	22 (2.0)
Tohoku region	49 (4.5)
Kanto region	157 (14.3)
Chubu region	176 (16.0)
Kansai region	400 (36.4)
Chugoku region	110 (10.0)
Shikoku region	105 (9.6)
Kyushu region	79 (7.2)

3 Bayesian Network Analysis

3.1 Confirmation of Hypothesis by Utilizing Bayesian Network

Now, we examine the probabilistic inference of Bayesian network by picking up Hypothesis 1.

It is stated as follows. Theme 1: In integrated genre SNS such as Facebook, users feel interests by sharing the information of current condition with friends.

Null hypothesis: It is not clear whether users feel interests by sharing the information of current condition with friends in Integrated genre SNS such as Facebook.

Set "Facebook" as a parent node and "Relationship" as a child node (Figure 1).

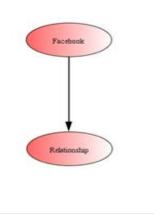


Figure 1: Node and parameter (Hypothesis 1)

As a result, we can see rather high value in Conditional Probability Table (CPT) (posterior probability in Table 3) for Facebook "Use" and Relationship "Important". This means that users of Facebook are the majority in these questionnaire answerers and they think it important for having relationships.

Building the model with Demographic, Geographic and Psychographic items, we show that SNS can be utilized for further effective marketing in the next section.

Node	Parameter	Prior probability	Posterior probability Facebook
Facebook	Use	0.6335	1.0000
Гасевоок	Not use	0.3665	0.0000
	Important	0.8242	0.8942
Relationship	Ordinary level	0.1019	0.0679
	Not important	0.0739	0.0379

Table 3: Built model

3.2 Model Structure

In constructing Bayesian network, it is required to set an outline of the model reflecting the causal relationship among groups of items. Concept chart in this case is exhibited in Figure 2.

Haga and Motomura (2005) restricted the range of search to the following 5 stages while building the model.

①Selection of variables

⁽²⁾Grouping the variables

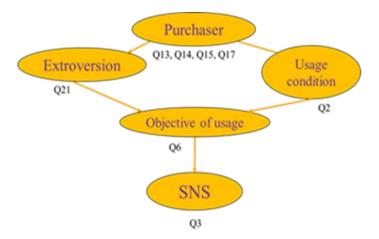
③Setting the search range for variable groups

④Setting the search range within the variable group

⁵Building the total structure

She found that it makes possible to interpret the model easily and to forecast the future activities of variables effectively.

We refer to this sample and build a model where cause and effect relationship is assumed by the order of (I) Purchaser \Rightarrow (II) Extroversion and Usage condition \Rightarrow (III) Purpose for Usage \Rightarrow (IV) SNS. This means that (III) Purpose for Usage for (IV) SNS is influenced by (II) Extroversion and Usage condition, and one's sense of value for these is influenced by the (I) Purchaser.



Source: Takahashi et al., 2008; revised by the writer Figure 2: Node and parameter

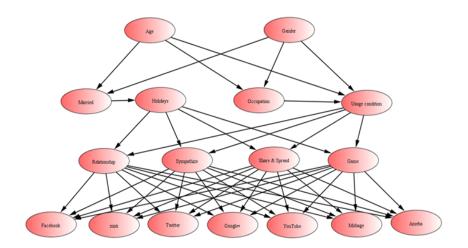


Figure 3: Built model

Group	Node in			Paramet	er		
name	group	1	2	3	4	5	6
Purchaser	Gender	Male	Female	-	-	-	-
	Age	<30	<50	>50	-	-	-
	Occupation	Student	Company employee	School teacher/staff	Independents	Part- timers	Other
	Married	Married	Single	-	-	-	-
Usage condition	Usage condition	More than 5 times a day	More than 1 times a day	More than 1 times a week	Less than that	-	-
Object of Usage	Relationship, sympathize, share & spread, game	Important	Ordinary level	Not important	-	-	-
Extroversion	Holidays	Outdoor	Indoor	Cannot choose either	-	-	-
SNS	Facebook, mixi, Twitter, Google+, YouTube, Mobage, Ameba	Use	Do not use	-	-	-	-

Table 4: Node and parameter

We used BAYONET software (http://www.msi.co.jp/BAYONET/). When plural nodes exist in the same group, the causal relationship is hard to set a priori. In that case, the BAYONET system sets the sequence automatically utilizing AIC standard. Node and parameter of Figure 3 are exhibited in Table 4.

To decrease the number of nodes, "Think so very much" and "Slightly think so" are condensed into one. So are "Do not think so" and "Slightly not think so". We have chosen 4 sites from Integrated Genre's SNS and 1 site each from Blog Genre SNS, Moving Picture Genre SNS, genre SNS and game genre SNS.

4 Sensitivity Analysis

Now, posterior probability is calculated by setting evidence as, for example, 1.0. Comparing Prior probability and Posterior probability, we can seek the change and confirm the instruction for purchasing. We set evidence to all parameters. Therefore the analysis volume becomes too large. In this paper, we pick up half of the total cases and make analysis. In this paper, detailed analysis is carried out for the demographic items and usage condition item, where nodes we analyze here are "Gender", "Age", "Occupation", "Married", "Usage condition". We prepare another paper for the latter half.

As stated above, we set evidence for each parameter, and the calculated posterior probability is exhibited in Appendix Table A. The value of "Posterior probability – Prior probability" (we call this "Difference of probability" hereafter) is exhibited in Appendix Table B. The sensitivity analysis is executed by mainly using this table. It is well known that difference of probability becomes small as the node becomes distant (Takahashi et al.).

Here, we pick up major parameters by the distance of node (Takeyasu et al.).

• Node separated by 1 class: Select major parameter of which absolute value of difference of probability is more than 0.02

• Node separated by 2 class: Select major parameter of which absolute value of difference of probability is more than 0.005

• Node separated by 3 class: Select major parameter of which absolute value of difference of probability is more than 0.001

The node where the value has increased is picked up for the analysis.

In order to assist the definite decision making for the marketing plan, "Less than that" in "Usage condition", "Ordinary" in "Objective of usage" and "Cannot choose either" in "Extroversion" are deleted from the selection.

The larger one for the change of value is selected in "Objective of usage" by comparing "Important" and "Not". Furthermore, when the volume of change in "Not use" of SNS is greater than those in "Use", it is not selected.

In selecting parameters, negative value does not necessarily have distinct meaning, therefore we mainly pick up positive value in the case meaning is not clear.

Now we examine each case.

4.1 Sensitively Analysis for "Gender"

4.1.1 Setting evidence to "Male"

①Node separated by 1 class

Occupation	Company Employee	0.102
Married	Married	0.065

②Node separated by 2 class

Extroversion	Outdoor	0.011
	11 0 1	

③Node separated by 3 class

No corresponding data

We can observe that "Those who are male, are outdoor typed married Company Employee".

4.1.2 Setting evidence to "Female"

① Node separated by 1 class

Occupation	School Teacher/Staff	0.079
	Independents	0.047
	Part-timers	0.513
Married	Single	0.047

②Node separated by 2 class

Relationship	Not	0.008
Share & Spread	Not	0.006

Extroversion	Indoor	0.014
0		

3Node separated by 3 class

Google+	Use	0.002
Mobage	Use	0.002
Ameba	Use	0.001

We can observe that "Those who are female, are indoor typed single School Teacher/Staff, Independents, Part-timers, and do not esteem Relationship nor share of Spread, use Google+, Mobage and Ameba".

4.2 Sensitivity Analysis for "Age"

4.2.1 Setting Evidence to "-30"

①Node separated by 1 class

Occupation	Student	0.502
Married	Single	0.233
Usage condition	More than 5 times a day	0.200

②Node separated by 2 class

Relationship	Important	0.016
Sympathize	Important	0.023
Share & Spread	Important	0.021
Game	Important	0.035
Extroversion	Indoor	0.072

③Node separated by 3 class

Facebook	Use	0.003
mixi	Use	0.004
Twitter	Use	0.002
You Tube	Use	0.003

We can observe that "Those who are under 30, are indoor typed single

students who use more than 5times a day, esteem Relationship, Sympathize, Share & Spread and Game, use Facebook, mixi, Twitter and You Tube".

4.2.2 Setting evidence to "-50"

①Node separated by 1 class

Occupation	Company Employee	0.135
	School Teacher/Staff	0.209
	Independents	0.357
	Part-timers	0.133
Married	Married	0.268
Usage condition	More than 1 times a week	0.142

2 Node separated by 2 class

Relationship	Not	0.046
Sympathize	Not	0.011
Share & Spread	Not	0.040
Game	Not	0.005
Extroversion	Outdoor	0.046

③Node separated by 3 class

Google+	Use	0.011
Mobage	Use	0.008
Ameba	Use	0.007

We can observe that "Those who are under 50, are outdoor typed married Comparing Employee, School Teacher/Staff, Independents, and Part-timers, who use more than 1 times a week, do not esteem Relationship, Sympathize, Share & Spread nor Game. Use Google+, Mobage and Ameba".

4.2.3 Setting evidence to "50—"

①Node separated by 1 class

Occupation	Independents	0.058
	Part-timers	0.084
Married	Married	0.056
Usage condition	More than 1 times a week	0.030

②Node separated by 2 class

Relationship	Not	0.016
Share & Spread	Not	0.015
Extroversion	Outdoor	0.010

③Node separated by 3 class

Google+	Use	0.004
Mobage	Use	0.004
Ameba	Use	0.003

We can observe that "Those who are more than are outdoor typed married Independents, Part-timers, who use more than 1 times a week, do not esteem Relationship, Share & Spread, use Google+, Mobage and Ameba".

4.3 Sensitivity Analysis for "Occupation"

4.3.1 Setting evidence to "Student"

①Node separated by 1 class

Usage condition More than 5 times a day 0.162	Age	-30	0.286
	Usage condition	More than 5 times a day	0.162

②Node separated by 2 class

Married	Single	0.127
Relationship	Important	0.010
Sympathize	Important	0.016
Share & Spread	Important	0.011
Game	Important	0.030

③Node separated by 3 class

Extroversion	Indoor	0.041
Facebook	Use	0.003
mixi	Use	0.004
Twitter	Use	0.003
You Tube	Use	0.004

We can observe that "Those who are student, are Indoor typed single under 30, who use more than 5 times a day, esteem Relationship, Sympathize, Share & Spread, Game, use Facebook, mixi, Twitter and You Tube".

4.3.2 Setting evidence to "Company Employee"

①Node separated by 1 class

Gender	Male	0.063
Age	—50	0.129
	50—	0.079
Usage condition	More than 1 times a day	0.056
	More than 1 times a week	0.052

②Node separated by 2 class

Married	Married	0.095
---------	---------	-------

③Node separated by 3 class

No corresponding data

We can observe that "Those who are company employee, are married male of under 50 or over 50, who use more than 1 times a day a week".

4.3.3 Setting evidence to "School Teacher/Staff"

①Node separated by 1 class

Age	-50	0.022

②Node separated by 2 class

Married	Married	0.014
Relationship	Not	0.009
Share & Spread	Not	0.011

③Node separated by 3 class

Extroversion	Outdoor	0.005
Google+	Use	0.005
Mobage	Use	0.005
Ameba	Use	0.004

We can observe that "Those who are school teacher/staff, are outdoor typed married person under 50, do not esteem Relationship, Share & Spread, use Google+, Mobage and Ameba".

4.3.4 Setting evidence to "Independents"

①Node separated by 1 class

Age	—50	0.042
Usage condition	More than 1 times a week	0.026

②Node separated by 2 class

Married	Married	0.029
Relationship	Not	0.016
Sympathize	Not	0.007
Share & Spread	Not	0.014

③Node separated by 3 class

Extroversion	Outdoor	0.009
Google+	Use	0.007
You Tube	Use	0.005
Mobage	Use	0.007
Ameba	Use	0.007

We can observe that "Those who are independents, are outdoor typed married person under 50, who use more than 1 times a week, do not esteem Relationship, Sympathize, Share & Spread, use Google+, You Tube, Mobage and Ameba ".

4.3.5 Setting evidence to "Part-timers"

①Node separated by 1 class

Gender	Female	0.084
Age	—50	0.027
	50—	0.076
Usage condition	More than 1 times a week	0.047

②Node separated by 2 class

Married	Married	0.016
Relationship	Not	0.024
Sympathize	Not	0.012
Share & Spread	Not	0.021
Game	Not	0.010

③Node separated by 3 class

Extroversion	Outdoor	0.011
Google+	Use	0.013
Mobage	Use	0.013
Ameba	Use	0.012

We can observe that "Those who are part-timers, are outdoor typed married Female of under 50 or more than 50, who use more than 1 times a week, do not esteem Relationship, Sympathize, Share & Spread, Game, use Google+, Mobage and Ameba".

4.4 Sensitivity Analysis for "Married"

4.4.1 Setting evidence to "Married"

①Node separated by 1 class

Gender	Male	0.040
Age	-50	0.242
	50—	0.310
Extroversion	Outdoor	0.094

2 Node separated by 2 class

Occupation	Company Employee	0.089
	School Teacher/Staff	0.104
	Independents	0.211
	Part-timers	0.044
Usage condition	More than 1 times a week	0.085
Relationship	Not	0.023
Sympathize	Not	0.009
Share & Spread	Not	0.023

③Node separated by 3 class

No corresponding data

We can observe that "Those who are married, are outdoor typed Company Employee, School Teacher/Staff, Independents, Part-timers of more than 50 or less than 50, who use more than 1 times a week, do not esteem Relationship, Sympathize, Share & Spread".

4.4.2 Setting evidence to "Single"

①Node separated by 1 class

Gender	Female	0.073
Age	-30	0.290
Extroversion	Indoor	0.135

②Node separated by 2 class

Occupation	Student	0.277
Usage condition	More than 5 times a day	0.114
Relationship	Important	0.014
Sympathize	Important	0.024
Share & Spread	Important	0.017
Game	Important	0.033

③Node separated by 3 class

Facebook	Use	0.006
mixi	Use	0.008
Twitter	Use	0.007
You Tube	Use	0.008

We can observe that "Those who are single, are indoor typed female students under 30, who use more than 5 times a week, esteem Relationship, Sympathize, Share & Spread and Game, use Facebook, mixi, Twitter and You Tube".

4.5 Sensitivity Analysis for "Usage condition"

4.5.1 Setting evidence to "More than 5 times a day"

①Node separated by 1 class

Age	-30	0.096
Occupation	Student	0.180
Game	Important	0.056

②Node separated by 2 class

No corresponding data

③Node separated by 3 class

No corresponding data

We can observe that "Those who use more than 5 times a day, are stdents under 30, esteem Game".

4.5.2 Setting evidence to "More than 1 times a day"

①Node separated by 1 class

Occupation Company Employee 0.033

②Node separated by 2 class

No corresponding data

3Node separated by 3 class

No corresponding data

We can observe that "Those who use more than 1 times a day, are Company Employee".

4.5.3 Setting evidence to "More than 1 times a week"

①Node separated by 1 class

Gender	Female	0.032
Age	-50	0.091
	50—	0.100
Occupation	Company Employee	0.064
	Part-timers	0.169
Relationship	Not	0.181
Sympathize	Not	0.039
Share & Spread	Not	0.079
Game	Not	0.029

2 Node separated by 2 class

Married	Married	0.071
Google+	Use	0.047
Mobage	Use	0.047
Ameba	Use	0.041

③Node separated by 3 class

Extroversion	Outdoor	0.034
--------------	---------	-------

We can observe that "Those who use more than 1 times a week, are outdoor typed company employee, part-timers under 50 or over 50, do not esteem Game, use Google+, Mobage and Ameba".

4.5.4 Setting evidence to "Less than that"

①Node separated by 1 class

Gender	Male	0.061
	Female	0.058
Age	-50	0.056
	50—	0.158
Occupation	School Teacher/Staff	0.191
	Independents	0.062
	Part-timers	0.062
Relationship	Not	0.180
Sympathize	Not	0.087
Share & Spread	Not	0.203
Game	Important	0.064
<u></u>		

②Node separated by 2 class

Married	Married	0.076
Google+	Use	0.104
Mobage	Use	0.110
Ameba	Use	0.095

③Node separated by 3 class

Extroversion Outdoor 0.	0.072
-------------------------	-------

We can observe that "Those who use less than one times a week, are outdoor typed married Male or Female of School Teacher/Staff, Independents, Part-timers under 50 or over 50, do not esteem Relationship, Sympathize, Share & Spread, esteem Game, use Google+, Mobage and Ameba".

5 Remarks

Setting evidence to all parameters, we can obtain following findings.

If the model is spread toward lower level with branch, observation data tends to be small. Therefore ripple effect becomes small as it passes through node to node. The change of differences of probability (ie."Posterior probability - Prior probability") decreases exponentially as a node is separated from the source node where evidence is set. To cope with this, such methods as Reinforcement Learning, transformation by logarithmic scale would be effective. As the depth of a model becomes deep, above phenomenon occurs, therefore model building of shallow depth is required.

(1) There is a tendency that Female does not esteem Relationship, Share & Spread.

(2) Single students under 30 often use SNS and esteem Game especially. As the ages grow higher, usage does not become frequent and the usage objective becomes vague.

(3) We could confirm that integrated genre SNS (Face book, mixi, Twitter) are often used simultaneously with Moving Picture game SNS (You Tube). These are frequently used by indoor typed young. Google+, Mobage and Ameba are also used simultaneously.

(4) School teacher/staff, Independents and Part-timers had common feature in the low frequency of usage, the objective they have and the sites they use. By classifying the volume of change, we could obtain detailed new insights.

6 Conclusion

Social Networking Service (SNS) is prevailing rapidly in Japan in recent years. In this work, a questionnaire investigation was carried out in order to clarify the current usage condition, issues and desired functions. More than 1,000 samples are gathered. Bayesian network is utilized for this analysis. Sensitivity analysis is carried out by setting evidence to all items. After conducting the sensitivity analysis, useful results are obtained. Differences in usage objectives and SNS sites were made clear by the attributes and preference of SNS users. They can be utilized effectively for marketing by clarifying the target customer through the sensitivity analysis. To confirm instructions and their results would be our next step investigation.

Appendix: Questionnaire concerning the SNS

Please answer the following questions. Please write down \circ to the answering items. Plural selection is allowed for the Question 3, 5, 7, 9, 10. Select $1 \sim 5$ of the right column for the Question 6, 11, 12.

1. Do you use the SNS?

Q1 ①YES ②NO * If you answer "②NO", then proceed to Q11, please.

2. How often do you use the SNS?

Q2 ①More than 5 times a day ②Around 3~ 4 times a day ③Around 1~ 2 times a day

(4) Around 4~ 5 times a week (5) Around 2~ 3 times a week (6) Around 1 times a week

⑦Around 2~ 3 times a month ⑧Around 1 times a month ⑨Less than that

3. What kind of the SNS do you use?

Q3 (])Facebook (2)mixi (3)Twitter (4)Google+ (5)YouTube (6)Niconico β (7)Ustream

 $(BGREE \ (DMobage \$

(Ameba pico (5)myspace (6)foursquare (7)Orkut (8)PowerLink (19)Life Shot

②Miscellaneous (

4. What kind of the SNS do you use the most?

(

)

)

5. Why is it?

 $\mathbf{Q5}$ (DAble to communicate with friends and acquaintances

⁽²⁾Able to seek old friends and acquaintances

3Able to seek new friends and acquaintances

4Able to agree with/ appreciate the valuable information

5 Able to collect special and delightful information

6 Able to browse artists/ celebrities' comments

O Able to apply for the campaign

BAble to collect/ put out the company's services and service information

 $\textcircled{0}\$ Able to collect/ put out hobby and interesting information

0 Able to post diary, tweets, moving images and photos

(1)Able to play the game (including the online game)

¹²Miscellaneous ()

6. What are the SNS's interesting and fascinating points?

Importance	much	SO SO	level	think so	think so
		Y CI Y			
Q6 ①Able to communicate with each other by diary and tweets					
² Obtained much opportunities to contact with friends and					
acquaintances who were under rare contact					
3 Able to find new friend who has the same hobby and interest					
via the Net					
④Able to get a feeling of intimacy by browsing artists/					
celebrities' comments					
⁽⁵⁾ Able to collect news and information efficiently					
⁽⁶⁾ Able to share sympathy by joining a group					
\bigcirc Able to share hobby and interests with friends and	\bigcirc	2	3	4	5
acquaintances					
[®] Able to let others know about myself well					
⁽⁹⁾ Able to control the information for public, which is different					
from blog					
⁽¹⁾ Able to retain the thinking of our own opinion and to make					
the record					
(I)Rich online game					
Decode for killing time					
⁽³⁾ Miscellaneous ()					

7. How did you come to use the SNS?

Q7 ①To create a new network

②Agree with/ appreciate the valuable information

③To collect information

4 Utilize to my business

⑤To apply for the campaign

6 To Put out and share the information

⑦Sound like fun by posting everything

 $\textcircled{\sc 8}$ More easy to handle than those by phone and e-mail

⁽⁹⁾Suggestion by the friends and acquaintances

)

⁽¹⁾Acquaintances and friends use them

Decame current topics

12Miscellaneous (

8. How often do you reply to the comments or share photos and news?

 $\label{eq:source} Q8 ~ \textcircled{} \ensuremath{\mathbb{O}} \ensuremath{\mathsf{Every}} \time ~ \textcircled{} \ensuremath{\mathsf{O}} \ensuremath{\mathsf{Frequently}} \time ~ \textcircled{} \ensuremath{\mathsf{Sometimes}} \time ~ \textcircled{} \ensuremath{\mathsf{Sometimes}} \time ~ \textcircled{} \ensuremath{\mathsf{Sometimes}} \time ~ \textcircled{} \time ~ \r{} \time$

9. What kind of the SNS are you going to continue to use?

Q9 ①Facebook ②mixi ③Twitter ④Google+ ⑤YouTube ⑥Niconico β ⑦Ustream

(8) GREE (9) Mobage (11) Hangame (11) Ameba (12) Taberogu (13) KAKAKU.com

(Ameba pico () myspace () foursquare () Orkut () PowerLink () Life Shot

20 Miscellaneous (

10. Why is it?

Q10 (I)Want to enrich communication with friends and acquaintances

2 Want to seek old friends and acquaintances

)

③Want to seek new friends and acquaintances

④Want to agree with/ appreciate the valuable information

⁽⁵⁾Want to collect beneficial and delightful information

⁽⁶⁾Want to browse artists/ celebrities' comments

O Want to apply for the campaign

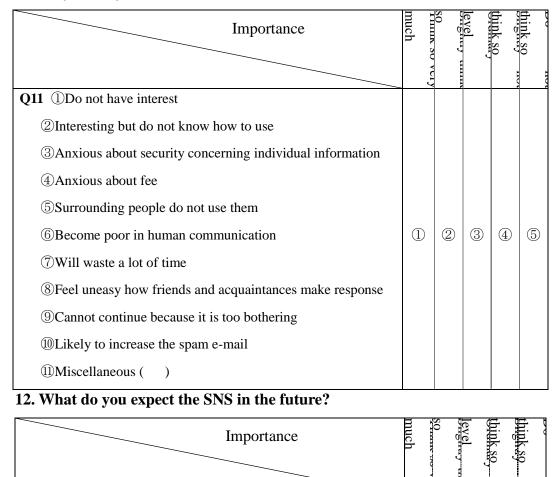
⑧Want to collect/ put out the company's services and service information

0 Want to collect/ put out hobby and interesting information

^(III)Want to continue posting diary, tweets, moving images and photos

(1)Want to play the new game (including the online game)

⁽¹²⁾Miscellaneous ()



Q12 ①Make full communication with friends and acquaintances					
2 Want to seek old friends, acquaintances and new friends					
③Encounter the friend/lover of opposite sex					
④ Provide the valuable information					
⑤Enrich the collection of information					
⑥Have a space/ field for exchanging opinion about goods,					
service and politics	1	2	3	(4)	(5)
⑦Gather interesting information	Û			4	
[®] To disclose the information of himself					
⁽⁹⁾ To make perfect the security of individual information					
10 Easiness in using					
⁽¹⁾ Restrict the writing in board by others					
¹² Interconnection among SNS functions					
13Miscellaneous ()					

About yourself

Q13 <gender> ①Male ②Female</gender>
Q14 <age> () years old</age>
Q15 <occupation> ①Student ②Government Employee ③Company Employee</occupation>
(4) School Teacher/Staff (5) Clerk of Organization (6) Independents
⑦Temporary Employee ⑧Part-timers ⑨Miscellaneous ()
Q16 <address> Prefecture : () City : ()</address>
Q17 <are married?="" you=""> ①Married ②Single</are>
Q18 <how children="" do="" have?="" many="" you="">()</how>
Q19 <are anything?="" do="" positive="" to="" you=""> ①Positive ②Somewhat positive</are>
③Ordinary level ④Somewhat passive ⑤Not positive
Q20< Do you like to play with many others?>①Think so very much
②Slightly think so ③Ordinary level ④Slightly not think so ⑤Do not think so
Q21 <how do="" holidays?="" spend="" you=""> ①Outdoor ②Indoor ③Cannot choose either</how>
Q22 <what important="" is="" most="" the="" thing="" to="" you?=""></what>

①Affection ②Safety and security ③Honor ④Clothes/Eating/House⑤Self-realization
⑥Contribution to society ⑦Recognized from others ⑧Miscellaneous ()

The figure below is an on-line data gathering Form for Questionnaire Investigation.

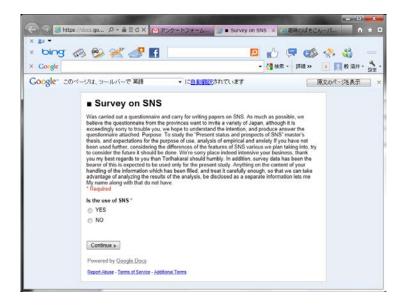


Figure 4: On-line data gathering Form for Questionnaire Investigation,

https://docs.google.com

Appendix

Table A

			G	ender		Age		Occupation						
Name	state	Prior	Male	Female	-30	—50	50—	Student	Company Employee	School Teacher/ Staff	Independents	Part- timers		
Gender	Male	0.592	1.000	0.000	0.592	0.592	0.592	0.606	0.694	0.513	0.545	0.079		
Gender	Female	0.408	0.000	1.000	0.408	0.408	0.408	0.394	0.306	0.487	0.455	0.921		
	-30	0.477	0.477	0.477	1.000	0.000	0.000	0.978	0.327	0.251	0.062	0.260		
Age	-50	0.449	0.449	0.449	0.000	1.000	0.000	0.014	0.584	0.657	0.806	0.582		
	50—	0.075	0.074	0.074	0.000	0.000	1.000	0.008	0.090	0.092	0.133	0.158		
	Student	0.267	0.276	0.260	0.553	0.008	0.028	1.000	0.000	0.000	0.000	0.000		
	Company Employee	0.542	0.604	0.386	0.353	0.670	0.621	0.000	1.000	0.000	0.000	0.000		
Occupation	School Teacher /Staff	0.040	0.037	0.051	0.022	0.062	0.052	0.000	0.000	1.000	0.000	0.000		
	Independents	0.042	0.043	0.052	0.006	0.084	0.083	0.000	0.000	0.000	1.000	0.000		
	Part-timers	0.049	0.008	0.133	0.032	0.076	0.125	0.000	0.000	0.000	0.000	1.000		
	Others	0.061	0.032	0.118	0.034	0.099	0.091	0.000	0.000	0.000	0.000	0.000		
Married	Married	0.424	0.464	0.351	0.133	0.667	0.734	0.146	0.512	0.528	0.635	0.467		
Married	Single	0.576	0.536	0.649	0.867	0.333	0.266	0.854	0.488	0.472	0.365	0.533		
	More than 5 times a day	0.368	0.315	0.292	0.464	0.242	0.167	0.548	0.253	0.212	0.332	0.186		
Usage	More than 1 times a day	0.408	0.382	0.395	0.375	0.388	0.351	0.322	0.441	0.372	0.369	0.360		
condition	More than 1 times a week	0.175	0.193	0.207	0.115	0.265	0.275	0.091	0.239	0.176	0.188	0.344		
	Less than that	0.049	0.110	0.107	0.046	0.105	0.207	0.040	0.067	0.240	0.111	0.111		
	Important	0.824	0.788	0.785	0.822	0.775	0.743	0.832	0.789	0.753	0.790	0.757		
Relationship	Ordinary	0.102	0.118	0.119	0.100	0.124	0.141	0.094	0.118	0.138	0.117	0.132		
	Not	0.074	0.094	0.095	0.078	0.101	0.116	0.074	0.093	0.110	0.093	0.111		
	Important	0.385	0.368	0.368	0.389	0.358	0.345	0.396	0.365	0.353	0.367	0.353		
Sympathize	Ordinary	0.311	0.322	0.323	0.312	0.327	0.331	0.308	0.325	0.327	0.321	0.331		
	Not	0.304	0.310	0.309	0.299	0.315	0.324	0.297	0.310	0.319	0.312	0.316		
Share &	Important	0.614	0.582	0.580	0.616	0.573	0.538	0.627	0.584	0.541	0.584	0.561		
Spread	Ordinary	0.255	0.265	0.266	0.257	0.267	0.274	0.254	0.265	0.275	0.264	0.270		
	Not	0.131	0.153	0.154	0.127	0.160	0.187	0.119	0.151	0.184	0.151	0.170		
	Important	0.254	0.245	0.243	0.268	0.234	0.227	0.279	0.235	0.235	0.246	0.229		
Game	Ordinary	0.292	0.305	0.307	0.287	0.311	0.326	0.280	0.306	0.324	0.304	0.318		
	Not	0.454	0.449	0.450	0.445	0.455	0.447	0.441	0.459	0.441	0.450	0.453		
	Outdoor	0.311	0.316	0.301	0.274	0.342	0.350	0.275	0.322	0.324	0.338	0.316		
Extroversion	Indoor Cannot	0.269	0.263	0.279	0.310	0.234	0.225	0.308	0.256	0.254	0.239	0.263		
	choose either	0.421	0.421	0.419	0.416	0.424	0.425	0.416	0.422	0.422	0.424	0.421		
Facebook	Use	0.634	0.619	0.619	0.625	0.619	0.610	0.626	0.622	0.610	0.620	0.614		
	Not	0.367	0.381	0.381	0.375	0.381	0.390	0.374	0.378	0.390	0.380	0.386		
mixi	Use	0.495	0.528	0.527	0.533	0.526	0.522	0.535	0.528	0.523	0.528	0.523		
	Not	0.505	0.472	0.473	0.467	0.474	0.478	0.465	0.472	0.477	0.472	0.477		
Twitter	Use	0.422	0.452	0.452	0.455	0.451	0.449	0.456	0.453	0.449	0.453	0.450		
	Not	0.578	0.548	0.548	0.545	0.549	0.551	0.544	0.547	0.551	0.547	0.550		
Google+	Use Not	0.142 0.858	0.223 0.777	0.223 0.777	0.213 0.787	0.225 0.775	0.235 0.765	0.211 0.789	0.222 0.778	0.233 0.767	0.222 0.778	0.230 0.770		
	Use	0.562	0.542	0.542	0.546	0.540	0.538	0.547	0.541	0.539	0.542	0.539		
You Tube	Not	0.438	0.458	0.458	0.454	0.460	0.462	0.453	0.459	0.461	0.458	0.461		

	Use	0.116	0.199	0.199	0.192	0.200	0.209	0.191	0.196	0.209	0.198	0.205
Mobage	Not	0.884	0.801	0.801	0.808	0.800	0.791	0.809	0.804	0.791	0.802	0.795
	Use	0.149	0.236	0.236	0.229	0.238	0.245	0.228	0.235	0.244	0.235	0.241
Ameba	Not	0.851	0.764	0.764	0.771	0.762	0.755	0.772	0.765	0.756	0.765	0.759

Mar	ried	Usa	age condit	ion	Re	lationship		5	Sympathize		Sh	Share & Spread			
Married	Single	More than 5 times a day	More than 1 times a day	More than 1 times a week	Important	Ordinary	Not	Important	Ordinary	Not	Important	Ordinary	Not		
0.657	0.545	0.609	0.589	0.573	0.593	0.586	0.584	0.592	0.591	0.5922	0.593	0.591	0.586		
0.343	0.455	0.391	0.411	0.427	0.407	0.414	0.416	0.408	0.409	0.4078	0.407	0.409	0.414		
0.152	0.709	0.677	0.470	0.305	0.493	0.425	0.415	0.499	0.466	0.462	0.497	0.467	0.421		
0.717	0.257	0.283	0.460	0.591	0.436	0.487	0.494	0.431	0.458	0.460	0.433	0.456	0.489		
0.131	0.034	0.040	0.070	0.105	0.071	0.088	0.090	0.070	0.077	0.078	0.069	0.077	0.089		
0.094	0.394	0.430	0.225	0.146	0.277	0.245	0.241	0.283	0.262	0.263	0.279	0.265	0.245		
0.636	0.437	0.409	0.598	0.593	0.516	0.512	0.508	0.510	0.520	0.517	0.516	0.515	0.509		
0.054	0.034	0.027	0.043	0.041	0.041	0.049	0.049	0.041	0.043	0.044	0.040	0.044	0.050		
0.071	0.029	0.029	0.038	0.067	0.044	0.055	0.058	0.044	0.048	0.048	0.044	0.048	0.056		
0.065	0.051	0.033	0.052	0.096	0.056	0.069	0.072	0.056	0.061	0.061	0.055	0.061	0.069		
0.080	0.055	0.072	0.045	0.055	0.066	0.070	0.072	0.067	0.067	0.068	0.066	0.068	0.071		
1.000	0.000	0.310	0.420	0.509	0.410	0.442	0.446	0.399	0.423	0.433	0.407	0.422	0.447		
0.000	1.000	0.690	0.580	0.491	0.590	0.558	0.554	0.601	0.577	0.567	0.593	0.578	0.553		
0.247	0.366	1.000	0.000	0.000	0.344	0.160	0.179	0.358	0.270	0.283	0.364	0.274	0.147		
0.383	0.376	0.000	1.000	0.000	0.398	0.342	0.236	0.375	0.384	0.368	0.383	0.378	0.347		
0.245	0.164	0.000	0.000	1.000	0.170	0.272	0.356	0.170	0.222	0.213	0.183	0.207	0.254		
0.125	0.095	0.000	0.000	0.000	0.088	0.226	0.229	0.097	0.124	0.136	0.071	0.141	0.252		
0.775	0.797	0.879	0.832	0.671	1.000	0.000	0.000	0.796	0.777	0.778	0.802	0.776	0.734		
0.125	0.113	0.064	0.108	0.161	0.000	1.000	0.000	0.114	0.123	0.123	0.110	0.124	0.146		
0.101	0.090	0.057	0.060	0.168	0.000	0.000	1.000	0.091	0.099	0.099	0.088	0.100	0.120		
0.354	0.380	0.428	0.368	0.316	0.373	0.350	0.346	1.000	0.000	0.000	0.375	0.363	0.346		
0.326	0.318	0.285	0.329	0.354	0.320	0.332	0.335	0.000	1.000	0.000	0.318	0.326	0.332		
0.320	0.302	0.287	0.303	0.330	0.307	0.319	0.319	0.000	0.000	1.000	0.306	0.311	0.321		
0.570	0.592	0.686	0.591	0.531	0.592	0.535	0.530	0.591	0.572	0.572	1.000	0.000	0.000		
0.267	0.263	0.238	0.267	0.273	0.263	0.276	0.277	0.262	0.268	0.267	0.000	1.000	0.000		
0.163	0.146	0.076	0.142	0.195	0.145	0.189	0.193	0.147	0.160	0.161	0.000	0.000	1.000		
0.232	0.258	0.339	0.195	0.205	0.249	0.231	0.234	0.257	0.236	0.241	0.252	0.240	0.229		
0.312	0.299	0.245	0.308	0.339	0.301	0.328	0.330	0.298	0.314	0.309	0.297	0.313	0.331		
0.456	0.443	0.417	0.496	0.455	0.451	0.441	0.435	0.445	0.449	0.450	0.451	0.447	0.440		
0.384	0.257	0.296	0.310	0.322	0.314	0.303	0.285	0.289	0.281	0.365	0.316	0.294	0.313		
0.187	0.329	0.285	0.269	0.257	0.265	0.286	0.288	0.320	0.251	0.230	0.272	0.264	0.270		
0.429	0.414	0.419	0.420	0.422	0.421	0.410	0.427	0.391	0.468	0.405	0.412	0.441	0.416		
0.619	0.619	0.629	0.639	0.601	0.659	0.490	0.449	0.558	0.631	0.679	0.665	0.574	0.526		
0.381	0.381	0.371	0.361	0.399	0.341	0.510	0.551	0.442	0.369	0.321	0.335	0.426	0.474		
0.526	0.529	0.543	0.532	0.511	0.558	0.424	0.408	0.528	0.530	0.523	0.518	0.561	0.503		
0.474	0.471	0.457	0.468	0.489	0.442	0.576	0.592	0.472	0.470	0.477	0.482	0.439	0.497		
0.451	0.453	0.460	0.457	0.444	0.468	0.373	0.425	0.485	0.427	0.440	0.443	0.491	0.422		
0.549	0.547	0.540	0.543	0.556	0.532	0.627	0.575	0.515	0.573	0.560	0.557	0.509	0.578		
0.226	0.221	0.195	0.212	0.248	0.188	0.303	0.405	0.264	0.213	0.187	0.178	0.238	0.355		
0.774	0.779	0.805	0.788	0.752	0.812	0.697	0.595	0.736	0.787	0.813	0.822	0.762	0.645		
0.540	0.544	0.555	0.540	0.534	0.542	0.576	0.507	0.596	0.502	0.520	0.547	0.551	0.513		
0.460	0.456	0.445	0.460	0.466	0.458	0.424	0.493	0.404	0.498	0.480	0.453	0.449	0.487		
0.200	0.199	0.186	0.179	0.221	0.159	0.322	0.376	0.213	0.236	0.145	0.166	0.196	0.326		
0.800	0.801	0.814	0.821	0.779	0.841	0.678	0.624	0.787	0.764	0.855	0.834	0.804	0.674		
0.238	0.235	0.219	0.225	0.255	0.209	0.293	0.392	0.261	0.211	0.232	0.206	0.238	0.341		
0.762	0.765	0.781	0.775	0.745	0.791	0.707	0.608	0.739	0.789	0.768	0.794	0.762	0.659		

	Game		Extrov	ersion	Face	book	m	ixi	Tw	itter	Goo	gle+	You	Tube	Mo	bage	Am	ieba
Important	Ordinary	Not	Outdoor	Indoor	Use	Not	Use	Not	Use	Not	Use	Not	Use	Not	Use	Not	Use	Not
0.594	0.590	0.592	0.603	0.577	0.592	0.591	0.5921	0.5915	0.592	0.5917	0.5902	0.5922	0.5919	0.5917	0.5901	0.5922	0.5908	0.5921
0.406	0.410	0.408	0.397	0.423	0.408	0.409	0.408	0.409	0.408	0.408	0.410	0.408	0.408	0.408	0.410	0.408	0.409	0.408
0.512	0.456	0.472	0.421	0.548	0.480	0.472	0.480	0.473	0.479	0.475	0.462	0.481	0.479	0.474	0.465	0.480	0.467	0.480
0.419	0.464	0.453	0.495	0.390	0.447	0.452	0.446	0.452	0.447	0.450	0.459	0.446	0.447	0.451	0.457	0.447	0.456	0.446
0.068	0.079	0.074	0.084	0.062	0.074	0.076	0.074	0.075	0.074	0.075	0.078	0.073	0.074	0.075	0.078	0.074	0.077	0.074
0.297	0.259	0.262	0.240	0.308	0.270	0.269	0.271	0.267	0.270	0.269	0.263	0.271	0.271	0.268	0.267	0.270	0.266	0.271
0.494	0.517	0.525	0.535	0.490	0.517	0.511	0.515	0.515	0.516	0.515	0.513	0.516	0.514	0.516	0.509	0.517	0.513	0.516
0.040	0.045	0.042	0.045	0.040	0.042	0.043	0.042	0.043	0.042	0.043	0.044	0.042	0.042	0.043	0.044	0.042	0.044	0.042
0.044	0.049	0.046	0.051	0.041	0.046	0.048	0.046	0.047	0.046	0.047	0.049	0.046	0.046	0.047	0.049	0.046	0.048	0.046
0.055	0.062	0.059	0.060	0.057	0.058	0.060	0.058	0.059	0.058	0.059	0.062	0.058	0.058	0.059	0.062	0.058	0.061	0.058
0.070	0.068	0.065	0.070	0.064	0.067	0.068	0.067	0.067	0.067	0.067	0.069	0.067	0.067	0.067	0.069	0.067	0.068	0.067
0.390	0.429	0.424	0.517	0.289	0.417	0.418	0.416	0.420	0.416	0.418	0.424	0.416	0.416	0.420	0.420	0.417	0.422	0.416
0.610	0.571	0.576	0.483	0.711	0.583	0.582	0.584	0.580	0.584	0.582	0.576	0.584	0.584	0.580	0.580	0.583	0.578	0.584
0.424	0.245	0.284	0.294	0.323	0.312	0.296	0.315	0.296	0.311	0.302	0.269	0.317	0.313	0.298	0.282	0.312	0.283	0.313
0.298	0.379	0.416	0.376	0.375	0.388	0.356	0.379	0.372	0.380	0.372	0.356	0.381	0.375	0.377	0.338	0.386	0.358	0.381
0.165	0.223	0.204	0.208	0.189	0.194	0.209	0.193	0.207	0.196	0.203	0.222	0.194	0.197	0.204	0.221	0.195	0.215	0.195
0.113	0.154	0.096	0.121	0.112	0.106	0.138	0.112	0.124	0.113	0.122	0.153	0.108	0.116	0.121	0.159	0.108	0.144	0.110
0.795	0.768	0.789	0.794	0.770	0.836	0.700	0.830	0.734	0.812	0.762	0.659	0.820	0.785	0.784	0.624	0.824	0.692	0.813
0.114	0.129	0.118	0.116	0.128	0.095	0.160	0.097	0.145	0.098	0.137	0.165	0.106	0.126	0.112	0.193	0.101	0.148	0.111
0.091	0.103	0.093	0.089	0.103	0.069	0.140	0.074	0.121	0.090	0.101	0.175	0.073	0.089	0.104	0.183	0.075	0.160	0.076
0.386	0.358	0.365	0.343	0.437	0.331	0.427	0.368	0.367	0.394	0.346	0.432	0.348	0.404	0.325	0.393	0.361	0.407	0.355
0.311	0.331	0.324	0.291	0.299	0.329	0.312	0.325	0.320	0.304	0.338	0.308	0.327	0.298	0.351	0.381	0.308	0.289	0.333
0.302		0.511	0.366	0.264		0.261	0.307	0.313	0.302	0.316	0.260	0.325	0.298	0.324	0.226	0.331	0.304	0.311
0.596	0.561 0.271	0.585	0.390	0.584	0.622	0.510 0.297	0.569	0.390	0.567 0.289	0.589 0.247	0.463	0.013	0.584	0.573	0.481	0.603 0.267	0.506	0.602
0.259	0.271	0.265	0.252	0.259	0.246	0.193	0.285	0.246	0.289	0.247	0.282	0.261	0.270	0.261	0.260	0.267	0.266	0.265
1.000	0.103	0.132	0.157	0.332	0.132	0.322	0.257	0.232	0.230	0.258	0.233	0.127	0.140	0.223	0.200	0.129	0.228	0.237
0.000	1.000	0.000	0.268	0.332	0.296	0.322	0.311	0.302	0.305	0.308	0.336	0.245	0.204	0.225	0.309	0.204	0.328	0.300
0.000	0.000	1.000	0.481	0.398	0.506	0.354	0.432	0.466	0.466	0.434	0.417	0.457	0.435	0.463	0.287	0.489	0.401	0.463
0.317	0.270	0.333	1.000	0.000	0.315	0.302	0.310	0.310	0.310	0.310	0.302	0.312	0.309	0.311	0.298	0.313	0.306	0.311
0.364	0.239	0.240	0.000	1.000	0.259	0.286	0.270	0.269	0.269	0.270	0.277	0.267	0.275	0.264	0.295	0.263	0.277	0.267
0.319	0.491	0.427	0.000	0.000	0.426	0.413	0.420	0.420	0.421	0.420	0.421	0.421	0.416	0.426	0.408	0.424	0.417	0.422
0.498	0.595	0.699	0.628	0.595	1.000	0.000	0.623	0.613	0.623	0.614	0.570	0.632	0.613	0.625	0.542	0.639	0.581	0.630
0.502	0.405	0.301	0.372	0.405	0.000	1.000	0.377	0.387	0.377	0.386	0.430	0.368	0.387	0.375	0.458	0.361	0.419	0.370
0.553	0.532	0.508	0.527	0.527	0.5311	0.5189	1.000	0.000	0.532	0.524	0.509	0.532	0.528	0.526	0.507	0.531	0.514	0.531
0.447	0.468	0.492	0.473	0.473	0.4689	0.4811	0.000	1.000	0.468	0.476	0.491	0.468	0.472	0.474	0.493	0.469	0.486	0.469
0.423	0.450	0.470	0.452	0.450	0.4556	0.4454	0.456	0.448	1.000	0.000	0.446	0.454	0.453	0.451	0.433	0.457	0.446	0.454
0.577	0.550	0.530	0.548	0.550	0.5444	0.5546	0.544	0.552	0.000	1.000	0.554	0.546	0.547	0.549	0.567	0.543	0.554	0.546
0.226	0.245	0.208	0.217	0.232	0.2056	0.2516	0.216	0.232	0.221	0.226	1.000	0.000	0.224	0.223	0.275	0.211	0.255	0.213
0.774	0.755	0.792	0.783	0.768	0.7944	0.7484	0.784	0.768	0.779	0.774	0.000	1.000	0.776	0.777	0.725	0.789	0.745	0.787
0.583	0.532	0.527	0.541	0.551	0.5369	0.5490	0.543	0.540	0.543	0.541	0.543	0.541	1.000	0.000	0.548	0.540	0.543	0.541
0.417	0.468	0.473	0.459	0.449	0.4631	0.4510	0.457	0.460	0.457	0.459	0.457	0.459	0.000	1.000	0.452	0.460	0.457	0.459
0.332	0.201	0.127	0.192	0.220	0.1730	0.2416	0.194	0.207	0.191	0.207	0.244	0.187	0.202	0.197	1.000	0.000	0.234	0.189
0.668	0.799	0.873	0.808	0.780	0.8270	0.7584	0.806	0.793	0.809	0.793	0.756	0.813	0.798	0.803	0.000	1.000	0.766	0.811
0.261	0.254	0.212	0.234	0.244	0.2220	0.2595	0.231	0.243	0.234	0.239	0.271	0.227	0.237	0.236	0.278	0.226	1.000	0.000
0.739	0.746	0.788	0.766	0.756	0.7780	0.7405	0.769	0.757	0.766	0.761	0.729	0.773	0.763	0.764	0.722	0.774	0.000	1.000
		I	I		I		I		I		I		I		I		I	

Table B

			Ge	nder		Age				Occupation		
Name	state	Prior	Male	Female	30	-50	50—	Student	Company Employee	School Teacher/ Staff	Independents	Part-timers
Gender	Male	0.592			0.000	0.000	0.000	0.014	0.102	-0.079	-0.047	-0.513
Gender	Female	0.408			0.000	0.000	0.000	-0.014	-0.102	0.079	0.047	0.513
	-30	0.477	0.000	0.000				0.502	-0.150	-0.226	-0.415	-0.217
Age	50	0.449	0.000	0.000				-0.435	0.135	0.209	0.357	0.133
	50—	0.075	0.000	0.000				-0.067	0.015	0.017	0.058	0.084
	Student	0.267	0.009	-0.007	0.286	-0.259	-0.240					
	Company Employee	0.542	0.063	-0.156	-0.189	0.129	0.079					
Occupation	School Teacher/ Staff	0.040	-0.003	0.011	-0.017	0.022	0.012					
	Independents	0.042	0.001	0.010	-0.036	0.042	0.041					
	Part-timers	0.049	-0.041	0.084	-0.017	0.027	0.076					
	Others	0.061	-0.029	0.057	-0.027	0.038	0.030					
	Married	0.424	0.040	-0.073	-0.290	0.243	0.310	-0.277	0.089	0.104	0.211	0.044
Married	Single	0.576	-0.040	0.073	0.290	-0.243	-0.310	0.277	-0.089	-0.104	-0.211	-0.044
	More than 5 times a day	0.368	-0.053	-0.076	0.096	-0.126	-0.201	0.180	-0.115	-0.156	-0.036	-0.182
Usage condition	More than 1 times a day	0.408	-0.026	-0.014	-0.033	-0.020	-0.058	-0.086	0.033	-0.036	-0.039	-0.049
	More than 1 times a week	0.175	0.018	0.032	-0.059	0.091	0.100	-0.084	0.064	0.001	0.014	0.169
	Less than that	0.049	0.061	0.058	-0.003	0.056	0.158	-0.009	0.018	0.191	0.062	0.062
	Important	0.824	-0.036	-0.039	-0.002	-0.049	-0.081	0.007	-0.035	-0.072	-0.034	-0.067
Relationship	Ordinary	0.102	0.016	0.018	-0.002	0.022	0.039	-0.008	0.016	0.036	0.015	0.030
	Not	0.074	0.020	0.022	0.004	0.027	0.042	0.000	0.019	0.036	0.019	0.037
	Important	0.385	-0.017	-0.017	0.004	-0.027	-0.040	0.011	-0.021	-0.032	-0.018	-0.032
Sympathize	Ordinary	0.311	0.011	0.012	0.001	0.015	0.020	-0.004	0.014	0.016	0.010	0.020
	Not	0.304	0.006	0.005	-0.005	0.012	0.021	-0.007	0.006	0.016	0.008	0.012
	Important	0.614	-0.032	-0.034	0.002	-0.041	-0.076	0.013	-0.030	-0.073	-0.030	-0.053
Share & Spread	Ordinary	0.255	0.010	0.011	0.002	0.012	0.020	-0.001	0.010	0.020	0.010	0.015
	Not	0.131	0.022	0.023	-0.004	0.029	0.056	-0.012	0.020	0.053	0.020	0.038
	Important	0.254	-0.008	-0.010	0.014	-0.020	-0.027	0.026	-0.019	-0.018	-0.008	-0.025
Game	Ordinary	0.292	0.013	0.015	-0.005	0.019	0.034	-0.012	0.014	0.031	0.012	0.026
	Not	0.454	-0.005	-0.004	-0.009	0.001	-0.007	-0.013	0.005	-0.013	-0.004	-0.001
	Outdoor	0.311	0.005	-0.009	-0.037	0.031	0.040	-0.035	0.011	0.013	0.027	0.006
F	Indoor	0.269	-0.006	0.010	0.041	-0.035	-0.044	0.040	-0.013	-0.015	-0.030	-0.006
Extroversion	Cannot choose either	0.421	0.000	-0.001	-0.005	0.003	0.004	-0.004	0.001	0.001	0.003	0.000
	Use	0.634	-0.014	-0.015	-0.009	-0.015	-0.024	-0.008	-0.011	-0.024	-0.013	-0.019
Facebook	Not	0.367	0.014	0.015	0.009	0.015	0.024	0.008	0.011	0.024	0.013	0.019
	Use	0.495	0.033	0.032	0.038	0.031	0.027	0.040	0.033	0.028	0.033	0.028
mixi	Not	0.505	-0.033	-0.032	-0.038	-0.031	-0.027	-0.040	-0.033	-0.028	-0.033	-0.028
	Use	0.422	0.031	0.030	0.033	0.030	0.027	0.034	0.031	0.027	0.031	0.028
Twitter	Not	0.578	-0.031	-0.030	-0.033	-0.030	-0.027	-0.034	-0.031	-0.027	-0.031	-0.028
	Use	0.142	0.080	0.081	0.071	0.083	0.093	0.068	0.079	0.091	0.080	0.088
Google+	Not	0.858	-0.080	-0.081	-0.071	-0.083	-0.093	-0.068	-0.079	-0.091	-0.080	-0.088
	Use	0.562	-0.020	-0.020	-0.016	-0.022	-0.024	-0.015	-0.021	-0.022	-0.020	-0.023
You Tube	Not	0.438	0.020	0.020	0.016	0.022	0.024	0.015	0.021	0.022	0.020	0.023
	Use	0.116	0.083	0.083	0.076	0.084	0.094	0.075	0.080	0.093	0.082	0.089
Mobage	Not	0.884	-0.083	-0.083	-0.076	-0.084	-0.094	-0.075	-0.080	-0.093	-0.082	-0.089
	Use	0.149	0.087	0.088	0.081	0.089	0.097	0.079	0.086	0.095	0.087	0.093
Ameba	Not	0.851	-0.087	-0.088	-0.081	-0.089	-0.097	-0.079	-0.086	-0.095	-0.087	-0.093

Marr	ried		Usage conditio	n	R	elationship		S	ympathize		Share & Spread			
Married	Single	More than 5 times a day	More than 1 times a day	More than 1 times a week	Important	Ordinary	Not	Important	Ordinary	Not	Important	Ordinary	Not	
0.065	-0.047	0.017	-0.003	-0.019	0.001	-0.006	-0.008	0.001	-0.001	0.000	0.002	-0.001	-0.006	
-0.065	0.047	-0.017	0.003	0.019	-0.001	0.006	0.008	-0.001	0.001	0.000	-0.002	0.001	0.006	
-0.324	0.233	0.200	-0.006	-0.172	0.016	-0.051	-0.061	0.023	-0.011	-0.014	0.021	-0.010	-0.055	
0.268	-0.192	-0.165	0.011	0.142	-0.012	0.038	0.046	-0.018	0.009	0.011	-0.015	0.007	0.040	
0.056	-0.041	-0.035	-0.005	0.030	-0.004	0.013	0.016	-0.005	0.002	0.003	-0.005	0.003	0.015	
-0.173	0.127	0.162	-0.042	-0.121	0.010	-0.022	-0.027	0.016	-0.006	-0.005	0.011	-0.002	-0.022	
0.095	-0.105	-0.133	0.056	0.052	-0.026	-0.029	-0.034	-0.032	-0.022	-0.025	-0.025	-0.027	-0.033	
0.014	-0.005	-0.013	0.003	0.002	0.001	0.009	0.009	0.001	0.003	0.004	0.000	0.004	0.011	
0.029	-0.013	-0.013	-0.004	0.026	0.002	0.013	0.016	0.002	0.006	0.007	0.002	0.006	0.014	
0.016	0.002	-0.015	0.003	0.047	0.007	0.020	0.024	0.007	0.012	0.012	0.006	0.012	0.021	
0.019	-0.006	0.011	-0.016	-0.006	0.005	0.009	0.011	0.006	0.006	0.007	0.005	0.007	0.010	
		-0.114	-0.003	0.085	-0.014	0.019	0.023	-0.024	0.000	0.009	-0.017	-0.001	0.023	
		0.114	0.003	-0.085	0.014	-0.019	-0.023	0.024	0.000	-0.009	0.017	0.001	-0.023	
-0.121	-0.002				-0.024	-0.208	-0.189	-0.010	-0.098	-0.085	-0.004	-0.094	-0.221	
-0.025	-0.033				-0.010	-0.066	-0.172	-0.033	-0.024	-0.041	-0.026	-0.031	-0.061	
0.071	-0.010				-0.004	0.098	0.181	-0.005	0.047	0.039	0.008	0.032	0.079	
0.076	0.046				0.039	0.177	0.180	0.048	0.075	0.087	0.022	0.092	0.203	
-0.049	-0.027	0.055	0.008	-0.153				-0.029	-0.047	-0.046	-0.022	-0.048	-0.090	
0.023	0.011	-0.038	0.006	0.059				0.012	0.021	0.021	0.008	0.023	0.045	
0.027	0.016	-0.017	-0.014	0.094				0.017	0.025	0.025	0.014	0.026	0.046	
-0.031	-0.005	0.042	-0.017	-0.069	-0.012	-0.036	-0.039				-0.010	-0.022	-0.039	
0.014	0.007	-0.026	0.018	0.043	0.008	0.021	0.024				0.007	0.015	0.021	
0.017	-0.002	-0.017	-0.001	0.026	0.004	0.015	0.015				0.003	0.007	0.018	
-0.044	-0.022	0.072	-0.023	-0.083	-0.022	-0.079	-0.084	-0.023	-0.042	-0.042				
0.012	0.008	-0.017	0.012	0.019	0.008	0.021	0.022	0.008	0.014	0.012				
0.032	0.014	-0.055	0.011	0.064	0.014	0.058	0.062	0.015	0.029	0.030				
-0.022	0.004	0.085	-0.058	-0.048	-0.005	-0.023	-0.020	0.004	-0.018	-0.013	-0.002	-0.014	-0.025	
0.020	0.007	-0.048	0.016	0.047	0.009	0.036	0.038	0.006	0.022	0.017	0.005	0.021	0.039	
0.002	-0.011	-0.038	0.042	0.001	-0.003	-0.013	-0.019	-0.009	-0.005	-0.004	-0.003	-0.007	-0.014	
0.074	-0.054	-0.014	0.000	0.011	0.003	-0.007	-0.025	-0.021	-0.030	0.054	0.005	-0.016	0.003	
-0.082	0.060	0.016	0.001	-0.012	-0.004	0.018	0.019	0.051	-0.018	-0.039	0.004	-0.005	0.002	
0.008	-0.007	-0.002	0.000	0.001	0.000	-0.011	0.006	-0.030	0.047	-0.015	-0.009	0.021	-0.005	
-0.015	-0.015	-0.004	0.006	-0.033	0.026	-0.144	-0.185	-0.076	-0.002	0.045	0.031	-0.060	-0.107	
0.015	0.015	0.004	-0.006	0.033	-0.026	0.144	0.185	0.076	0.002	-0.045	-0.031	0.060	0.107	
0.031	0.034	0.048	0.037	0.016	0.063	-0.071	-0.087	0.033	0.035	0.028	0.023	0.066	0.008	
-0.031	-0.034	-0.048	-0.037	-0.016	-0.063	0.071	0.087	-0.033	-0.035	-0.028	-0.023	-0.066	-0.008	
0.029	0.031	0.038	0.035	0.022	0.046	-0.049	0.003	0.063	0.005	0.018	0.021	0.069	0.000	
-0.029	-0.031	-0.038	-0.035	-0.022	-0.046	0.049	-0.003	-0.063	-0.005	-0.018	-0.021	-0.069	0.000	
0.083	0.078	0.053	0.069	0.105	0.046	0.161	0.262	0.122	0.071	0.045	0.036	0.096	0.213	
-0.083	-0.078	-0.053	-0.069	-0.105	-0.046	-0.161	-0.262	-0.122	-0.071	-0.045	-0.036	-0.096	-0.213	
-0.022	-0.018	-0.007	-0.021	-0.028	-0.020	0.014	-0.055	0.034	-0.059	-0.042	-0.015	-0.011	-0.048	
0.022	0.018	0.007	0.021	0.028	0.020	-0.014	0.055	-0.034	0.059	0.042	0.015	0.011	0.048	
0.084	0.083	0.070	0.063	0.105	0.043	0.206	0.260	0.097	0.120	0.030	0.050	0.080	0.210	
-0.084	-0.083	-0.070	-0.063	-0.105	-0.043	-0.206	-0.260	-0.097	-0.120	-0.030	-0.050	-0.080	-0.210	
0.089	0.086	0.070	0.076	0.107	0.061	0.144	0.244	0.113	0.063	0.083	0.057	0.089	0.192	
-0.089	-0.086	-0.070	-0.076	-0.107	-0.061	-0.144	-0.244	-0.113	-0.063	-0.083	-0.057	-0.089	-0.192	

T. Aburai and K. Takeyasu

0.002 -0 -0.002 0 0.035 -0 -0.029 0 -0.006 0	-0.002 0.002 -0.020	Not 0.000 0.000	Outdoor 0.011	Indoor	Use													
-0.002 0. 0.035 -0 -0.029 0. -0.006 0.	0.002		0.011		0.50	Not	Use	Not	Use	Not	Use	Not	Use	Not	Use	Not	Use	Not
0.035 -0 -0.029 0. -0.006 0.		0.000	0.011	-0.014	0.000	-0.001	0.000	0.000	0.000	0.000	-0.002	0.000	0.000	0.000	-0.002	0.000	-0.001	0.000
-0.029 0. -0.006 0.	-0.020	0.000	-0.011	0.014	0.000	0.001	0.000	0.000	0.000	0.000	0.002	0.000	0.000	0.000	0.002	0.000	0.001	0.000
-0.006 0.		-0.005	-0.056	0.072	0.003	-0.005	0.004	-0.004	0.002	-0.002	-0.014	0.004	0.003	-0.003	-0.012	0.003	-0.010	0.003
	0.016	0.005	0.046	-0.059	-0.002	0.003	-0.003	0.003	-0.002	0.001	0.011	-0.003	-0.002	0.002	0.008	-0.002	0.007	-0.002
0.000	0.005	0.000	0.010	-0.012	-0.001	0.002	-0.001	0.001	-0.001	0.000	0.004	-0.001	-0.001	0.001	0.004	-0.001	0.003	-0.001
0.030 -0	-0.008	-0.005	-0.028	0.041	0.003	0.002	0.004	0.000	0.003	0.002	-0.004	0.004	0.004	0.000	0.000	0.003	-0.001	0.003
-0.048 -0	-0.025	-0.016	-0.007	-0.051	-0.024	-0.030	-0.027	-0.026	-0.026	-0.027	-0.029	-0.026	-0.027	-0.026	-0.033	-0.025	-0.029	-0.026
0.000 0.	0.005	0.002	0.005	0.000	0.002	0.004	0.002	0.003	0.002	0.003	0.005	0.002	0.002	0.003	0.005	0.002	0.004	0.002
0.002 0.	0.008	0.004	0.009	-0.001	0.004	0.006	0.004	0.005	0.005	0.005	0.007	0.004	0.005	0.005	0.007	0.004	0.007	0.004
	0.013	0.010	0.011	0.008	0.009	0.011	0.009	0.011	0.009	0.010	0.013	0.009	0.009	0.010	0.013	0.009	0.012	0.009
	0.007	0.004	0.009	0.003	0.006	0.007	0.006	0.006	0.006	0.006	0.008	0.006	0.006	0.006	0.008	0.006	0.007	0.006
	0.005	0.001	0.094	-0.135	-0.006	-0.006	-0.008	-0.004	-0.007	-0.005	0.000	-0.008	-0.008	-0.004	-0.003	-0.007	-0.002	-0.007
	-0.005	-0.001	-0.094	0.135	0.006	0.006	0.008	0.004	0.007	0.005	0.000	0.008	0.008	0.004	0.003	0.007	0.002	0.007
	-0.123	-0.083	-0.074	-0.045	-0.056	-0.072	-0.053	-0.071	-0.057	-0.066	-0.099	-0.051	-0.055	-0.070	-0.086	-0.056	-0.085	-0.055
	-0.030	0.007	-0.032	-0.033	-0.020	-0.052	-0.029	-0.036	-0.028	-0.036	-0.052	-0.027	-0.034	-0.031	-0.070	-0.023	-0.050	-0.027
	0.048	0.029	0.034	0.015	0.020	0.035	0.019	0.033	0.022	0.029	0.047	0.019	0.022	0.030	0.047	0.020	0.041	0.021
	0.105	0.047	0.072	0.063	0.057	0.089	0.063	0.075	0.064	0.073	0.104	0.059	0.067	0.072	0.110	0.059	0.095	0.061
	-0.056	-0.035	-0.030	-0.054	0.012	-0.124	0.005	-0.090	-0.012	-0.062	-0.165	-0.004	-0.040	-0.040	-0.200	0.000	-0.132	-0.012
	0.027	0.016 0.019	0.015	0.026	-0.007 -0.005	0.058	-0.005	0.043 0.047	-0.004 0.016	0.036 0.027	0.064	0.005	0.025	0.010	0.091	0.000	0.046	0.009
	-0.028 0.020	-0.020 0.012	-0.043 -0.020	0.051	-0.054 0.018	0.041	-0.017 0.014	-0.018	0.009	-0.039 0.027	0.046	-0.037 0.016	0.019	-0.061 0.040	0.008	-0.024	0.022	-0.030 0.022
	0.020	0.012	0.020	-0.012	0.018	-0.042	0.004	0.009	-0.007	0.027	-0.003	0.010	-0.015	0.040	-0.078	0.005	0.001	0.022
	-0.053	-0.031	-0.024	-0.040	0.008	-0.104	-0.045	-0.024	-0.001	-0.025	-0.043	-0.001	-0.000	-0.041	-0.133	-0.011	-0.108	-0.012
	0.016	0.010	-0.024	0.004	-0.009	0.042	0.028	-0.024	0.034	-0.023	0.027	0.001	0.015	0.0041	0.005	0.011	0.012	0.012
	0.037	0.021	0.026	0.004	0.001	0.042	0.020	0.032	0.013	0.033	0.124	-0.005	0.015	0.035	0.128	-0.002	0.096	0.002
0.011 0.	0.051	0.021	-0.002	0.078	-0.057	0.068	0.003	-0.022	-0.024	0.004	-0.007	-0.009	0.010	-0.031	0.150	-0.049	0.017	-0.017
			-0.024	-0.022	0.004	0.032	0.019	0.010	0.013	0.016	0.044	0.006	0.008	0.022	0.017	0.014	0.036	0.008
			0.027	-0.056	0.052	-0.100	-0.022	0.012	0.012	-0.020	-0.037	0.003	-0.019	0.009	-0.167	0.035	-0.053	0.009
0.006 -0	-0.040	0.022			0.004	-0.009	-0.001	0.000	-0.001	-0.001	-0.009	0.002	-0.001	0.000	-0.013	0.002	-0.004	0.000
	-0.030	-0.029			-0.009	0.017	0.001	0.001	0.000	0.002	0.008	-0.002	0.006	-0.005	0.026	-0.006	0.008	-0.002
	0.070	0.007			0.005	-0.008	0.000	0.000	0.001	-0.001	0.000	0.000	-0.005	0.005	-0.013	0.004	-0.004	0.001
-0.136 -0	-0.038	0.065	-0.005	-0.038			-0.010	-0.021	-0.010	-0.019	-0.064	-0.001	-0.021	-0.009	-0.091	0.005	-0.053	-0.003
	0.038	-0.065	0.005	0.038			0.010	0.021	0.010	0.019	0.064	0.001	0.021	0.009	0.091	-0.005	0.053	0.003
0.058 0.	0.037	0.013	0.032	0.032	0.036	0.024			0.037	0.029	0.014	0.037	0.033	0.031	0.012	0.036	0.019	0.036
	-0.037	-0.013	-0.032	-0.032	-0.036	-0.024			-0.037	-0.029	-0.014	-0.037	-0.033	-0.031	-0.012	-0.036	-0.019	-0.036
0.001 0.	0.028	0.048	0.030	0.028	0.034	0.023	0.034	0.026			0.024	0.032	0.031	0.029	0.012	0.035	0.024	0.032
-0.001 -0	-0.028	-0.048	-0.030	-0.028	-0.034	-0.023	-0.034	-0.026			-0.024	-0.032	-0.031	-0.029	-0.012	-0.035	-0.024	-0.032
0.084 0.	0.103	0.066	0.075	0.090	0.063	0.109	0.074	0.089	0.078	0.084			0.082	0.081	0.133	0.069	0.113	0.071
-0.084 -0	-0.103	-0.066	-0.075	-0.090	-0.063	-0.109	-0.074	-0.089	-0.078	-0.084			-0.082	-0.081	-0.133	-0.069	-0.113	-0.071
0.021 -0	-0.030	-0.035	-0.021	-0.010	-0.025	-0.013	-0.019	-0.021	-0.019	-0.021	-0.019	-0.020			-0.014	-0.021	-0.018	-0.021
-0.021 0.	0.030	0.035	0.021	0.010	0.025	0.013	0.019	0.021	0.019	0.021	0.019	0.020			0.014	0.021	0.018	0.021
0.216 0.	0.086	0.011	0.076	0.104	0.057	0.126	0.078	0.091	0.075	0.091	0.128	0.071	0.086	0.081			0.119	0.073
-0.216 -0	-0.086	-0.011	-0.076	-0.104	-0.057	-0.126	-0.078	-0.091	-0.075	-0.091	-0.128	-0.071	-0.086	-0.081			-0.119	-0.073
0.112 0.	0.105	0.063	0.085	0.095	0.073	0.111	0.083	0.094	0.085	0.091	0.122	0.078	0.089	0.087	0.130	0.078		
-0.112 -0	-0.105	-0.063	-0.085	-0.095	-0.073	-0.111	-0.083	-0.094	-0.085	-0.091	-0.122	-0.078	-0.089	-0.087	-0.130	-0.078		

References

- Haga, M. and Motomura, Y., Marketing strategy and product development using Bayesian networks, Jinko Chino Gakkai Jinko Chino Kihon Mondai Kenkyukai Shiryo, 60, (2005), 59-61.
- [2] Kotler, P. and Keller, K., Brady, M., Goodman, M., and Hansen. T., *Marketing Management* (2 ed.), Pearson, Harlow, UK, 2012.
- [3] Neapolitan, R. E, *Learning Bayesian Networks*, Pearson Prentice Hall, Upper Saddle River, NJ, 2004.
- [4] Neaplitan, R.E, *Learning Bayesian Networks*, Artificial Intelligence, Prentice Hall, 2008.
- [5] Takahashi. A., Aoki, S., Tsuji, H., and Inoue, S., Bayesian network for future home energy consumption, *Lecture Notes in Computer Science*, **5243**, (2008), 372-379.
- [6] Takeyasu, K and Ishio, C., Questionnaire Investigation on Jewelry / Accessory and its Analysis Utilizing Bayesian Network, Osaka Prefecture University, *Journal of Economics, Business and Law*, 56(1), (2010a), 25-40.
- [7] Takeyasu, K and Ishio, C., Questionnaire Investigation on Jewelry / Accessory and its Analysis Utilizing Bayesian Network, Osaka Prefecture University, *Journal of Economics, Business and Law*, 56(2), (2010b), 19-49.
- [8] Tatsuoka, K., Yoshida, T., and Munemoto, J., Analysis on purchase behavior according to display way of merchandise by Bayesian network, *Journal of Architecture and Planning (Transactions of AIJ)*, **73**(633), (2008a), 2349-2354.
- [9] Tatsuoka, K., Yoshida, T., and Munemoto, J., Analysis on relationship between layout of display cases ad purchase behavior by Bayesian network, *Journal of Architecture and Planning (Transactions of AIJ)*, **73**(634), (2008b), 2633-2638.

[10] Tsuji. H., Kojima, M., Takahashi, A., Nakano, M., Aoki, S., Inoue, S., Asari, K., and Mimura, E., Preference mining on future home energy consumption, *IEEE International Conference on Systems*, Man and Cybernetics, Singapore, (2008), 3697-3701.