Journal of Applied Finance & Banking, Vol. 13, No. 1, 2023, 13-25 ISSN: 1792-6580 (print version), 1792-6599(online) https://doi.org/10.47260/jafb/1313 Scientific Press International Limited

Probability Bankruptcy Using Support Vector Regression Machines

Adler Haymans Manurung¹, Derwin Suhartono², Benny Hutahayan³ and Noptovius Halimawan⁴

Abstract

Bankruptcy is a decision made by a court after examining the assets and liabilities of individuals even businesses in which they are not able to pay their bills. Due to the importance of prevent bankruptcy to be happened in such business, a calculation which can predict probability bankruptcy is necessary. This paper aims to investigate probability bankruptcy using Support Vector Regression. There are 6 variables for 2016 to 2018 period coming from 17 coal mining companies from Indonesia. The model built by using Support Vector Regression indicates a good performance because it has the highest coefficient of determination compared to previous research.

JEL classification numbers: C23, C33, C63, E37, G17, G33, L72.

Keywords: Probability Bankruptcy, Coal Mining, Support Vector Regression, Mean Square Error, Mean Absolute Error, Coefficient of Determination, Financial Ratio.

¹Professor Banking and Finance, Management Department, Binus Business School, Doctor of Management Science, Bhayangkara Jaya University, Jakarta.

²Computer Science Department, School of Computer Science, Bina Nusantara University, Jakarta, Indonesia.

³Lecturer of Faculty of Administration Science, University of Brawijaya, Indonesia.

⁴Computer Science Department, School of Computer Science, Bina Nusantara University, Jakarta, Indonesia.

Article Info: *Received:* October 10, 2022. *Revised:* November 1, 2022. *Published online:* November 8, 2022.

1. Introduction

Bankruptcy is still a hot topic in economics research and practice. Bankruptcy is a situation that a company has stopped its operations. The company could be a bankruptcy company that will affect by internal factor and external factor. Internal factor showed by the performance which indicate financial performance firm to become worst from the previous performance. Management of the company wants to know how the performance lead to company bankruptcy. For this reason, probability bankruptcy becomes important to the management of company. Management needs information of Probability bankruptcy for decision making to do future strategic management.

At the beginning, bankruptcy is started by Beaver [8] and Altman [3] to classify company bankrupt or non-bankrupt. Beaver used univariate analysis and Altman did further to use discriminant analysis. Their model is only to classify the company to become bankrupt and non-bankrupt, based on variable selection using the model. Management needs a model that could anticipate the firm performance which is called probability bankruptcy. Then, Merton [36] introduced a model which could predict a bankruptcy company, which is called Merton Model. This Merton Model is created using adjusted to Black-Scholes Model [10]. Furthermore, Ohlson [41] introduced probability of bankruptcy using Logit Model and Scott also. In 1990, the discussion of Bankruptcy become very hot, because researchers and academicians discuss bankruptcy using topics in computer science (Azof [7]). Odom and Sharda [40], Fletcher and Goss [21] and Wilson and Sharda [55] were pioneers in this method for probability bankruptcy. Previously, Whitaker, R. B. [54] investigated the Early Stages of Financial Distress.

Research on Probability bankruptcy is still very limited, because this research combined computer science, statistics and finance. Hillegeist [24] did assessing the Probability of Bankruptcy. Scott [47] and Afik et.al [1] discussed about theory of bankruptcy and methodology including prediction. Tudela and Young [50] used Merton Model to predict bankruptcy companies in UK. Kaur [27] identify financial distress using Merton Model which is application of Black-Scholes Model. Jones and Hensher [26] introduced Mixed and Multinomial Logit. Ewerthz [20] used Logit model to predict bankruptcy in Swedish. Pranowo et.al [45] used Logistic model to predict company financial distress in Indonesia. Kim and Gu [29] used Logistic Model to predict Bankruptcy in Hospital Industry. Ahmadi et. al [2] used Logistic model for bankruptcy prediction in Iran. Mihalovic [37] compared performance comparison of multiple Discriminant analysis and Logit Models in Bankruptcy prediction. Odom and Sharda [40], Fletcher and Goss [21] and Wilson and Sharda [55], Zang et.al [58], Charalambous et.al [13], Virag and Kristof [52], Shin and Lee [48], and Bredart [11] used artificial neural networks in bankruptcy prediction. Gaganis et.al [22] used Neural Network for Audit Opinion. Charitou et.al [12] predict bankruptcy using Option Pricing Theory. Altman et.al [4] compared corporate distress diagnosis using linear discriminant analysis and neural network. Eckbo and Thorburn [18] discussed automatic bankruptcy and fire sales.

Klaas [30] explored machine learning for finance mostly in banking, insurance and investments. Lee and Choi [32] predict bankruptcy to multi-industri using back-propagation neural network and multivariate discriminant analysis. Lyandres and Zhdanov, [33] discussed Investment opportunities and bankruptcy prediction.

Prediction to probability of bankruptcy mostly used financial ratio of company since Beaver [9], Altman [3] and Ohlson [41] and the end of 1990 by Fletcher and Goss [21] and Odom and Sharda [40], Wilson and Sharda [55] and Tian [47] and Mayliza et.al [35]. Aziz et.al [6] and Gentry et.al [23] used cash-flow to predict bankruptcy firm. Nouri and Soultani [40] predict bankruptcy using macroeconomics variable beside financial ratio. Manurung et.al [34] predict bankruptcy using macroeconomics variable beside financial ratio and also using Model Panel Data. There is very limitation to use macroeconomic variable for prediction of company bankruptcy.

Previous explanation, Merton Model, Logit Model and Neural Network has been used to predict probability bankruptcy. Any other method could be used to predict probability bankruptcy. This research tried to explore Support Vector Regression (SVR) Machine to predict probability bankruptcy. SVR is a member of family of machine learning. This research used financial ratio and macroeconomic variable as independent variables to predict probability bankruptcy.

2. Proposed Methods

Probability bankruptcy is started by Merton [36] using adjusted to Black-Scholes Model [10]. Merton used Black Scholes model to calculate default distance which is probability bankruptcy. In 1980, Ohlson published a paper about probability bankruptcy using Logistic model, which is known Logit Model. Ohlson [41] used Logit Model to predict a company bankrupt or non-bankrupt. Crosbie and Bohn [16] also introduce measuring probability bankruptcy which also using adjusted Black Scholes Model. Manurung et al [34] used Model panel data to predict probability bankruptcy. The research made by Onder [42] shows a good perspective of utilizing Support Vector Machines for bankruptcy prediction which is based on 4 categories: profitability, leverage, liquidity, and activity.

This research uses Support Vector Regression (SVR) which is originally developed from Support Vector Machines (SVMs) to have a better result of performance.

2.1 Support Vector Regression (SVR)

While discussing about its utilization for regression method, Support Vector Machines (SVMs) have same principles as they have in classification, yet there are only few differences in between as shortly described in figure 1. Support Vector Regression (SVR) is a model derived from the SVM. Essentially, regression task is quite similar with classification task. The objective of SVM model is to manage a plane so that the support vectors from both classification sets are farthest from the classification plane, and the objective of SVR model is to find a regression plane so that all data will be closest to the plane (Wang et al., [53], Awad and Khanna, [5]).

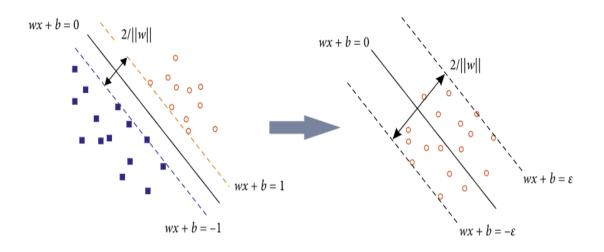


Figure 1: Differentiation of SVM (left) and SVR (right) (Wang et al., [53])

Some academician stated that Support Vector Regression Machine (SVR) is introduced and developed by Vapnik (Drucker et.al, [17], Vapnik [51]). The way SVR works is as follows:

$$y = f(x) = \langle w, x \rangle + b = \sum_{j=1}^{M} w_j x_j + b, y, b \in R, x, w \in R^M$$
$$f(x) = {W \choose b}^T {x \choose 1} = w^T + b \ x, w \in R^{M+1}$$

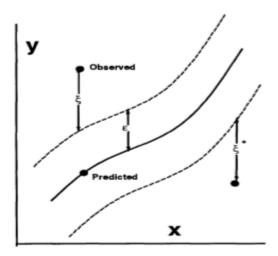


Figure 2: Parameters for Support Vector Regression (Drucker et al, [17])

For using Support Vector Regression (SVR), we have several steps as follows:

- 1. Collect the training set
- 2. Choose kernel and its parameter
- 3. If it is needed, choose regularization method
- 4. Build the correlation matrix

$$K_{i,j} = \exp(\sum_{k} \theta_k |x_k^i - x_k^j|^2) + \epsilon \delta_{i,j}$$

In this step, the kernels for all pairs of points in training set are evaluated. Also, regularization is added which the results on matrix.

1. Do train to the machine, whether for exactly or approximately. This is done to get contraction coefficient.

$$\overline{K}\vec{\alpha} = \vec{y}$$
$$\vec{\alpha} = \overline{K}^{-1}\vec{y}$$

2. Use the coefficient for creating simulator

$$y^* = \vec{a}.\vec{k}$$
$$k_i = \exp\left(\sum_k \theta_k |x_k^i - x_k^*|^2\right)$$

After all those steps are followed, SVR model has been ready to predict unlabeled values.

SVR has also been used in other research and proven to be successful in many tasks. In predicting travel-time, Wu, Ho, and Lee [56], attempted to apply SVR. From several experiments, SVR performs very well for traffic data analysis. In other field of study, which is forecasting, SVR is adopted to produce real-time flood stage forecasting (Yu, Chen, and Chang, [57]). This research results said that SVR can predict flood stage forecasts 1 to 6 hours ahead effectively. There are still many other cross-disciplines research that utilize SVR for the main techniques and achieve good results such as: complex engineering analysis (Clarke, Griebsch and Simpson, [15]), forecasting tourism demand (Chen and Wang, [14]), electric load forecasting (Elattar, Goulermas, and Hu, [19]), electricity consumption (Kavaklioglu, [19]), software project effort (Oliveira, [41]), and even for objective image quality assessment (Narwaria and Lin, [39]).

3. Experimental Results

We utilized SVM model from scikit-learn library (Pedregosa et. al., [43]). Source code, binaries, and documentation of scikit-learn can be downloaded from the following link: <u>http://scikit-learn.sourceforge.net</u>.

This research used data of Indonesia's coal mining firm to predict probability bankruptcy. The dataset consists of 51 sets of data from 17 different companies within the time range 2016, 2017, and 2018. The dataset is first normalized within its maximum and minimum values before being split into training set and testing set. The training set consists of 80% of the data, while the testing set is comprised of the remaining 20%. In this research, there are 6 variables inputs that are be trained:

- 1. Debt to Equity Ratio
- 2. Gross Profit Margin
- 3. Net Profit Margin
- 4. Time Interest Earned
- 5. Current Ratio
- 6. Total Asset

In the training process, the model implements k-fold cross validation, which again splits the training data into k numbers of data splits. In k number of iterations, one of the splits is chosen to be the validation set, while the rest of the fragments are utilized as the real training set for the iteration. In this model training, we used a k-value of 5.

Evaluation methods consist of MAE (Mean Absolute Error), MSE (Mean Squared Error) and R^2 . The higher the MAE's score, the worse the system, as well as MSE. While the higher the R^2 's score, the better the system. To maximize the SVR models' performance, the parameters must be tuned to suit the data characteristics. In our approach, we utilized the automated parameter tuning from scikit-learn to tune the values of C and gamma in the SVR model. The C parameter represents the regularization parameter of the model, while gamma parameter represents the kernel coefficient of the model. The parameter tuning is performed multiple times to discover ideal different parameters in three target scenarios for refit, which are:

- 1. Achieving the minimum MAE.
- 2. Achieving the minimum MSE.
- 3. Achieving the maximum R^2 .

Additionally, we included the default scenario, which comes with the scikit-learn library. The result parameter from the tuning, C and Gamma, may be observed in Table 1.

Scenario	С	Gamma		
Default	1	1/ (number of features * variance)		
1	100000	0.0000001		
2	1000000	0.0000001		
3	1000000	0.0000001		

Table 1: Different Training Scenarios and Parameters

The mentioned scenarios are then trained and evaluated according to the described process above. The results of the validation and evaluation phase of the scenarios are described in Table 2.

	Cross Validation Score			Test Evaluation Score		
Scenario	MAE	MSE	R ²	MAE (Test)	MSE (Test)	R ² (Test)
Default	0.1047	0.0184	-1.1809	0.1537	0.0396	-0.2750
1	0.0928	0.0183	-1.6607	0.0930	0.0150	0.5014
2	0.0922	0.0164	-19.0392	0.1697	0.0813	-0.7246
3	0.1061	0.0258	-1.4214	0.0990	0.0128	-5.6164

Table 2: Training and Testing Results

4. Discussion

A clear visualization of the results may be observed in figure 3. Compared to the other scenarios, the minimum MAE is achieved by Scenario 3. Although Scenario 3 is the tuning with R^2 refit, it managed to outperform the MAE refit tuning of Scenario 1 with a close difference of 0.006. Scenario 2, however, does not perform well with MSE refit tuning. Although it achieves the least MSE in the K-fold cross validation, it is outperformed by all other scenarios in the evaluation phase. Minimum MSE is achieved by Scenario 1 instead.




Figure 3: MAE and MSE Results of Evaluation

Even though Scenario 1 excels at its MSE results with a close difference of 0.0022, the R^2 results of the scenarios prove Scenario 3 to be better. The model in Scenario 3 outperformed all the other models and achieved an astounding R^2 results of 0.5014. The R^2 results of the model may be observed in figure 4. The R^2 metric of these models clearly describe the performance gap between Scenario 1 and Scenario 3 which could not be expressed by the other metrics such as MSE and MAE. Therefore, it can be concluded that the best SVR model for this field is the model from Scenario 3 with parameters C=100000 and Gamma=0. 0000001.

This research find that Support Vector Regression (SVR) machine is the best method to predict Probability Bankruptcy. R^2 is evaluation metrics to see the strong relationship (Moksony, [38]). Korn and Simon [31] stated that R^2 says Explained Residual Variation, Explained Risk, and Goodness of Fit. This research used R^2 to state it, because R^2 stated this method has result of R^2 of 50.14%. If we want to get coefficient of correlation, the value is more than 0.7. It means that there is strong relationship between independent and dependent variable (Humble, [25]). This figure looks like that the model has weakness to model fit because its figure far to perfect value of 1. Roll [46] stated that mostly R^2 in finance below value of 0.5. In finance research, internal and external factor could affect bankruptcy which is only used internal factor in this paper. This R^2 was found more than 50%, it looks good for research in finance.

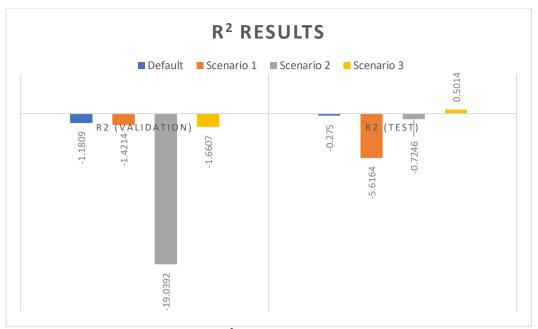


Figure 4: R² Results of Training and Evaluation

5. Conclusion

In contributing to the solution of this issue, we propose an SVR machine learning model to predict the bankruptcy probability of a company. After done with parameter tuning, it is found that the SVR model performs the best with a custom parameter of C=100000 and Gamma=0.0000001. With these settings, the model successfully predicts the bankruptcy probability with an R^2 score of 0.5014. The performance may hypothetically be increased with provision of more data and a more sophisticated machine learning model or its ensemble counterparts.

ACKNOWLEDGEMENTS. We want to say thank you to University of Bhayangkara Jakarta Raya, Bina Nusantara University and University of Brawijaya to give us opportunity to research this area.

References

- Afik, Z., Arad, O., & Galil, K. (2016). Using Merton model for default prediction: An empirical assessment of selected alternatives. Journal of Empirical Finance, 35, 43–67. doi:10.1016/j.jempfin.2015.09.004
- [2] Ahmadi, A., Soleimani, B., Vaghfi, B., Hesam, S., & Salimi, M. B. (2012). Corporate bankruptcy prediction using a logit mod el: Evidence from listed companies of Iran. World Applied Sciences Journal, 17(9), pp. 1143-1148.
- [3] Altman, E. I. (1968). Financial Ratios, Discriminant Analysis and The Prediction of Corporate Bankruptcy, Journal of Finance, Vo. 23, No. 4, pp. 589 – 609.
- [4] Altman, E. I., Marco, G. and F. Varetto (1994). Corporate distress diagnosis: Comparisons using linear discriminant analysis and neural networks (the Italian experience), Journal of Banking and Finance, Vol. 18, pp. 505-529.
- [5] Awad, Mariette and Rahul Khanna (2015). Efficient Learning Machines: Theories, Concepts, and Applications for Engineers and System Designers, Apress Open.
- [6] Aziz, A., Emanuel, D. C., and G. H. Lawson (1988). Bankruptcy Prediction An Investigation of Cash Flow Based Models, Journal of Management Studies Vol. 25 (5), pp. 419 – 437.
- [7] Azoff, E. M (1994). Neural Network: Time Series Forecasting of Financial Markets; John Wiley & Sons, Singapore
- [8] Beaver, W. (1966). Financial Ratios as Predictors of Failure, Journal of Accounting Research, Vol. 4. pp. 71 111.
- [9] Beaver, W. (1968). "Market Prices, Financial Ratios and the Prediction of Failure." Journal of Accounting Research, Vol. 6 (2), pp. 179-192
- [10] Black, F. and M. Scholes. (1973). The Pricing of Options and Corporate Liabilities, Journal of Political Economy, Vol. 81 (3), pp. 637 - 654.
- [11] Bredart, X. (2014). Bankruptcy Prediction Model Using Neural Networks, Accounting and Finance Research Vol. 3 (2), pp. 124 128.
- [12] Charitou, A., Dionysiu, D., Lambertides, N., and L. Trigeorgis (2013). Alternative Bankruptcy Prediction Models using Option-pricing Theory, Journal Banking and Finance, Vol. 37, pp. 2329 – 2341.
- [13] Charalambous, C., Charitou, A. and Kaourou, F. (2000). Comparative Analysis of Artificial Neural Network Models: Application in Bankruptcy Prediction. *Annals of Operations Research* 99, pp. 403–425.
- [14] Chen, K.Y, and Wang, C.H. (2007). Support vector regression with genetic algorithms in forecasting tourism demand. Tourism Management, Vol. 28 (1), pp. 215-226.
- [15] Clarke, S.M., Griebsch, J.H. and Simpson, T.W. (2005). Analysis of Support Vector Regression for Approximation of Complex Engineering Analyses. Journal of Mechanical Design, Vol. 127 (6), pp. 1077-1087.
- [16] Crosbie, P. and J. Bohn (2003). Modeling Default Risk, KMV Corporation, USA.

- [17] Drucker, H., Burges, C. J. C., Kaufman, L., Smola, A., and V. Vapnik (1997). Support Vector Regression Machines, in Advances in Neural Information Processing Systems, Vol. 9, MIT Press, Cambridge, MA.
- [18] Eckbo, B. E., & Thorburn, S. K. (2008). Automatic bankruptcy auctions and fire-sales. Journal of Financial Economics, 89(3), 404-422.
- [19] Elattar, E.E., Goulermas, J. and Wu, Q.H. (2010). Electric Load Forecasting Based on Locally Weighted Support Vector Regression. IEEE Transactions on Systems, Man, and Cybernetics, Part C (Applications and Reviews), Vol 40 (4), pp. 438-447.
- [20] Ewerthz, J. (2019). Bankruptcy Distributions and Modelling for Swedish Companies Using Logistic Regression, Degree Projects in Mathematical Statistics, KTH Royal Institute of Technology, Swedish.
- [21] Fletcher, D. and E. Goss, E. (1993). Applications Forecasting with neural networks: An application using bankruptcy data, Information & Management 24, pp. 159-167.
- [22] Gaganis, C., Pasiouras, F. and M. Doumpos (2007). Probabilistic Neural Networks for the identification of Qualified Audits Opinions, Expert Systems with Applications, Vol. 32, pp. 114 – 124.
- [23] Gentry, J. A., Newbold, P. and D. T. Whitford (1985). Classifying Bankrupt Firms with Funds Flow Components, Journal of Accounting Research, Vol. 23 (1), pp. 146-160
- [24] Hillegeist, S. A., Keating, E. K., CRAM, D. P., K. G. Lundstedt (2004). Assessing the Probability of Bankruptcy; Review of Accounting Studies, Vol. 9, pp. 5–34.
- [25] Humble, S. (2020). Quantitative Analysis of Questioonaries: Techniques to Explore Structures and Relationship, Routledge.
- [26] Jones, S. and David A. Hensher (2004). Predicting Firm Financial Distress: A Mixed Logit Model; Accounting Review, Vol. 79 (4), pp. 1011-1038.
- [27] Kaur, J. (2018). Financial Distress Identification: Application of Black-Scholes – Merton Model, Journal of Commerce & Accounting Research Vol. 7 (2), pp. 44 -55.
- [28] Kavaklioglu, K. (2011). Modeling and prediction of Turkey's electricity consumption using Support Vector Regression. Applied Energy, Vol. 88 (1), pp. 368-375.
- [29] Kim, H. and Zheng Gu (2010). A Logistic Regression Analysis for Predicting Bankruptcy in the Hospitality Industry; Journal of Hospitality Financial Management, Vol. 14 (1), pp. 1 – 24.
- [30] Klaas, J. (2019). Machine Learning for Finance: The Practical guide to using data-driven algorithms in Banking, Insurance and Investments, Packt Publishing
- [31] Korn, E. L. and R. Simon (1991). Explained Residual Variation, Explained Risk, and Goodness of Fit, American Statistician, Vol. 45 (3), pp. 201-206

- [32] Lee and Choi (2013). A multi-industry bankruptcy prediction model using back-propagation neural network and multivariate discriminant analysis, Expert System with Application, Vol 40 (8), pp. 2941 – 2946.
- [33] Lyandres, E., & A. Zhdanov, (2013). *Investment opportunities and bankruptcy prediction. Journal of Financial Markets, 16(3), 439–476.* doi:10.1016/j.
- [34] Manurung, A. H., Hutahayan, B. and K. Deniswara (2020). Probability of Bankruptcy of Coal Mining Firm in Indonesia, International Journal of Advanced Science and Technology Vol. 29, No. 5, (2020), pp. 8785 - 8799.
- [35] Mayliza, C. S., Manurung, A. H. and B. Hutahayan (2020). Analysis of the Effect of Financial Ratio to Probability Default of Indonesia's Coal Mining Company, Journal of Applied Finance & Banking, Vol. 10 (5), pp. 167 – 179.
- [36] Merton, R. C. (1974). On the Pricing of Corporate Debt: the Risk Structure of Interest Rates, Journal of Finance, Vol. 29 (2), pp. 449-470.
- [37] Mihalovic, M. (2016). Performance comparison of multiple Discriminant analysis and Logit Models in Bankruptcy prediction; Economics and Sociology, Vol. 9 (4), pp. 101 - 118. DOI: 10.14254/2071-789X.2016/9-4/6
- [38] Moksony, F. (1990). Small is beautiful. The use and interpretation of R² in social research. Szociológiai Szemle, Special issue. 130-138.
- [39] Narwaria, M. and Lin, W. (2010). Objective Image Quality Assessment Based on Support Vector Regression. IEEE Transactions on Neural Networks, Vol. 21 (3), pp. 515-519.
- [40] Nouri, B. A. and M. Soultani (2016). Designing a bankruptcy prediction model based on account, market and macroeconomic variables (Case Study: Cyprus Stock Exchange), Iranian Journal of Management Studies, Vol. 9 (1), pp. 125 – 147.
- [41] Odom, M. D., & Sharda, R. (1990). A neural network model for bankruptcy prediction. 1990 IJCNN International Joint Conference on Neural Networks. doi:10.1109/ijcnn.1990.137710
- [42] Ohlson, J. A. (1980). Financial Ratios and the Probabilistic Prediction of Bankruptcy, Journal of Accounting Research, Vol. 18 (1), pp. 109 -131.
- [43] Oliveira, A.L.I. (2006). Estimation of software project effort with support vector regression. Neurocomputing, Vol. 69 (13-15), pp. 1749-1753.
- [44] Onder, C. (2010). Bankruptcy Prediction with Support Vector Machines: An Application for German Companies. Master Thesis.
- [45] Pedregosa, F., Varoquaux, G., Gramfort, A., Michel, V., Thirion, B., Grisel, O., Blondel, M., Prettenhofer, P., Weiss, R., Dubourg, V., Vanderplas, J., Passos, A., Cournapeau, D., Brucher, M., Perrot, M. and Duchesnay, E. (2011). Scikit-learn: Machine Learning in Python. Journal of Machine Learning Research, 12, 2825-2830.
- [46] Pranowo, K., Achsani, N. A., Manurung, A. H., and Nuryartono, N. (2010). Determinant of corporate financial distress in an emerging market economy: Empirical evidence from the Indonesian stock exchange 2004-2008. International Research Journal of finance and economics, 52(1), 81-90.
- [47] Roll, Richard (1988). R²; Journal of Finance, Vol. 43 (2); pp. 541 566.

- [48] Scott, J. (1981), The probability of bankruptcy: A comparison of empirical predictions and theoretical models, Journal of Banking and Finance, Vol. 5 (3), pp. 317 – 344.
- [49] Shin K. and K. J. Lee (2004). Bankruptcy Prediction Modeling Using Multiple Neural Network Models. In: Negoita M.G., Howlett R.J., Jain L.C. (eds) Knowledge-Based Intelligent Information and Engineering Systems. Vol 3214. Springer, Berlin, Heidelberg, Pp. 668 – 674.
- [50] Tian and Yu (2017). Financial ratios and bankruptcy predictions: An international evidence, International Review of Economics and Finance (2017), doi: 10.1016/j.iref.2017.07.025.
- [51] Tudela, M. and G. Young (2003). A Merton-Model Approach to Assessing the Default Risk of UK Public Companies, Bank of England Working Paper Series No. 194.
- [52] Vapnik, Vladimir N. (1998). Statistical Learning Theory, John Wiley & Sons.
- [53] Virag, M. and Kristof, T. (2005). Neural Networks in Bankruptcy Prediction -A Comparative Study on the Basis of the First Hungarian Bankruptcy Model, Acta Oeconomica, Vol. 55 (4) pp. 403–425.
- [54] Wang, X., Zhao, J., Li, Q., Fang, N., Wang, P., Ding, L., and Li, S. (2020). A Hybrid Model for Prediction in Asphalt Pavement Performance Based on Support Vector Machine and Grey Relation Analysis. Journal of Advanced Transportation, 2/12/2020, p1-14. 14p. <u>https://doi.org/10.1155/2020/7534970</u>
- [55] Whitaker, R. B. (1999). The Early Stages of Financial Distress, Journal of Economics and Finance, 23.
- [56] Wilson, R. L. and R. Sharda (1994). Prediction Bankruptcy using neural networks, Decision Support Systems, Vol. 11, pp.545 557.
- [57] Wu, C.H., Ho, J.M, and Lee, D.T. (2004). Travel-time prediction with support vector regression. IEEE Transactions on Intelligent Transportation Systems, Vol. 5 (4), pp. 276-281.
- [58] Yu, P.S, Chen, S.T. and Chang, I.F. (2006). Support vector regression for realtime flood stage forecasting. Journal of Hydrology, Vol. 328 (3-4), pp. 704-716.
- [59] Zang, G., Yu, M. Y., Patuwo, B. E. and D.C. Indro (1999). Artificial neural networks in bankruptcy prediction: General framework and cross-validation analysis, European Journal of Operational Research, Vol. 116, pp. 16 32.